

A progressive, diverse and caring community, with access to modern services and infrastructure, in a unique part of the world

AGENDA

for the

Ordinary Meeting of Council

to be held

2PM, WEDNESDAY 19 April 2023

Shire of Cuballing Council Chambers Campbell Street, Cuballing

COUNCIL MEETING PROCEDURES

- 1. All Council meetings are open to the public, except for matters raised by Council under "Confidential Matters".
- 2. Members of the public may ask a question at an ordinary Council meeting at "Public Question Time".
- 3. Members of the public who are unfamiliar with meeting procedures are invited to seek advice at the meeting. If unsure about proceedings, just raise your hand when the Presiding Member announces Public Question Time.
- 4. All other arrangements are in accordance with the Council's standing orders, policies and decisions of the town.

DISCLAIMER

No responsibility whatsoever is implied or accepted by the Shire of Cuballing for any act, omission or statement or intimation occurring during Council/Committee meetings or during formal/informal conservations with staff. The Shire of Cuballing disclaims any liability for any loss whatsoever and howsoever caused arising out of reliance by any person or legal entity on any such act, omission or statement or intimation occurring during Council/Committee meetings or discussions. Any person or legal entity who acts or fails to act in reliance upon any statement does so at that person's or legal entity's own risk.

In particular, and without derogating in any way from the broad disclaimer above, in any discussion regarding any planning application or application for a licence, any statement or limitation of approval made by a member or officer of the Shire of Cuballing during the course of any meeting is not intended to be and is not taken as notice or approval from the Shire of Cuballing. The Shire of Cuballing warns that anyone who has an application lodged with the Shire of Cuballing must obtain and only should rely on <a href="https://www.written.conflikes.conflikes.conflikes.conflikes.conflikes.conflikes.conflikes.conflikes.conflikes.conflikes.conflikes.conflikes.conflikes.conflikes.conflikes.conflikes.conflikes.conflikes.conflikes.conflikes.conflikes.conflikes.conflikes.conflikes.conflikes.conflikes.conflikes.conflikes.conflikes.conflikes.conflikes.conflikes.conflikes.conflikes.conflikes.conflikes.conflikes.conflikes.conflikes.conflikes.conflikes.conflikes.conflikes.conflikes.conflikes.conflikes.conflikes.conflikes.conflikes.conflikes.conflikes.conflikes.conflikes.conflikes.conflikes.conflikes.conflikes.conflikes.conflikes.conflikes.conflikes.conflikes.conflikes.conflikes.conflikes.conflikes.conflikes.conflikes.conflikes.conflikes.conflikes.conflikes.conflikes.conflikes.conflikes.conflikes.conflikes.conflikes.conflikes.conflikes.conflikes.conflikes.conflikes.conflikes.conflikes.conflikes.conflikes.conflikes.conflikes.conflikes.conflikes.conflikes.conflikes.conflikes.conflikes.conflikes.conflikes.conflikes.conflikes.conflikes.conflikes.conflikes.conflikes.conflikes.conflikes.conflikes.conflikes.conflikes.conflikes.conflikes.conflikes.conflikes.conflikes.conflikes.conflikes.conflikes.conflikes.conflikes.conflikes.conflikes.conflikes.conflikes.conflikes.conflikes.conflikes.conflikes.conflikes.conflikes.conflikes.conflikes.conflikes.conflikes.conflikes.conflikes.conflikes.conflikes.conflikes.conflikes.conflikes.conflikes.conflikes.conflikes.conflikes.conflikes.conflikes.conflikes.conflikes.conflikes.conflikes.conflikes.

1.	DECLARATION OF OPENING:	4
2.	ATTENDANCE/APOLOGIES/LEAVE OF ABSENCE:	4
2.1.1	Attendance	4
2.1.2	Apologies	4
2.1.3	Leave of Absence	4
3.	STANDING ORDERS:	
4.	PUBLIC QUESTION TIME:	
4.1	RESPONSE TO PREVIOUS QUESTIONS TAKEN ON NOTICE:	4
4.2	WRITTEN QUESTIONS PROVIDED IN ADVANCE:	4
4.3	PUBLIC QUESTIONS FROM THE GALLERY:	5
5.	APPLICATIONS FOR LEAVE OF ABSENCE:	5
6.	CONFIRMATION OF MINUTES:	5
6.1.1	Ordinary Meeting of Council held on Wednesday 15 March 2023	5
7.	PETITIONS/DEPUTATIONS/PRESENTATIONS/ SUBMISSIONS:	5
8.	DISCLOSURE OF FINANCIAL INTEREST:	
9.	REPORTS OF OFFICERS AND COMMITTEES:	7
9.1	DEPUTY CHIEF EXECUTIVE OFFICER:	7
9.1.1	List of Payments – March 2023	7
9.1.2	Statement of Financial Activity	15
9.2	CHIEF EXECUTIVE OFFICER:	. 39
9.2.1		39
9.3	MANAGER OF WORKS AND SERVICES:	. 57
9.4	COMMITTEE REPORTS:	57
10.	ELECTED MEMBERS' MOTION OF WHICH PREVIOUS NOTICE H	
	BEEN GIVEN:	. 57
11.	URGENT BUSINESS WITHOUT NOTICE WITH THE APPROVAL OF T	ГНЕ
	PRESIDENT OR MEETING:	. 57
12.	CONFIDENTIAL MATTERS:	. 57
12.1	CONFIDENTIAL - Chief Executive Officer – 2023 Annual Salary Review	57
12.1 A	CONFIDENTIAL Chief Executive Officer Salary Proposal	59
13.	NEXT MEETING:	. 59
14.	CLOSURE OF MEETING:	. 59

1. **DECLARATION OF OPENING:**

2. ATTENDANCE/APOLOGIES/LEAVE OF ABSENCE:

2.1.1 Attendance

Cr Eliza Dowling President

Cr Robert Harris Deputy President

Cr Julie Christensen Cr Adrian Kowald Cr Dawson Bradford

Mr Stan Scott Chief Executive Officer

Mr Narelle Rowe Deputy Chief Executive Officer Mr Bruce Brennan Manager of Works and Services

2.1.2 Apologies

Nil at this time

2.1.3 Leave of Absence

Nil.

3. STANDING ORDERS:

OFFICER'S RECOMMENDATION:

That Standing Orders be suspended for the duration of the meeting to allow for greater debate on items.

4. **PUBLIC QUESTION TIME:**

4.1 <u>RESPONSE TO PREVIOUS QUESTIONS TAKEN ON</u> NOTICE:

Nil

4.2 WRITTEN QUESTIONS PROVIDED IN ADVANCE:

Nil

4.3 PUBLIC QUESTIONS FROM THE GALLERY:

Nil at this time.

5. <u>APPLICATIONS FOR LEAVE OF ABSENCE:</u>

Nil at this time.

6. **CONFIRMATION OF MINUTES:**

6.1.1 Ordinary Meeting of Council held on Wednesday 15 March 2023

OFFICER'S RECOMMENDATION:

That the Minutes of the Ordinary Meeting of Council held on Wednesday 15 March 2023 be confirmed as a true record of proceedings.

7. <u>PETITIONS/DEPUTATIONS/PRESENTATIONS/SUBMISSIONS:</u>

Nil at this time.

8. <u>DISCLOSURE OF FINANCIAL INTEREST:</u>

DISCLOSURE OF FINANCIAL INTEREST AND PROXIMITY INTEREST

Members must disclose the nature of their interest in matters to be discussed at the meeting.

Employees must disclose the nature of their interest in reports or advice when giving the report or advice to the meeting.

DISCLOSURE OF INTEREST AFFECTING IMPARTIALITY

Members and staff must disclose their interest in matters to be discussed at the meeting in respect of which the Member or employee has given or will give advice.

9. REPORTS OF OFFICERS AND COMMITTEES:

9.1 DEPUTY CHIEF EXECUTIVE OFFICER:

9.1.1 List of Payments – March 2023

File Ref. No: NA
Disclosure of Interest: Nil

Date: 14 April 2023 Author: Juanita Waltho

Attachments: 9.1.1A List of March Municipal Accounts

9.1.1B List of Credit Card Transactions9.1.1C Petty Cash and Coles Card

Summary

Council is to review payments made under delegation in March 2023.

Background - Nil

Comment

Council is provided with details of payments and credit card transactions made during the month of March 2023 as listed in the attachments.

Strategic Implications - Nil

Statutory Environment - Nil

Policy Implications - Nil

Financial Implications - Nil

Economic Implication - Nil

Environmental Considerations – Nil

Consultation - Nil

Options

Council may resolve:

- 1. the Officer's Recommendation; or
- 2. to not note the list of accounts.

<u>Voting Requirements</u> – Simple Majority

OFFICER'S RECOMMENDATION:

That Council receives:

- the List of Accounts paid in March 2023 under delegated authority in accordance with Regulation 13(1) of the Local Government (Financial Management) Regulations 1996, including payments from Council's Municipal Fund totalling \$721,181.00 included at Attachment 9.1.1A.
- 2. a summary of transactions completed on Credit Cards by Council Staff for the period ending 31 March 2023 included at Attachment 9.1.1B.
- 3. a summary of transactions completed on Coles Cards and Petty Cash for the period ending 31 March 2023.

LIST OF MARCH 2023 MUNICIPAL FUND ACCOUNTS

Chq/EFT	Name	Description	Amount
EFT7722	G.S. HOBBS CONTRACTING	Hire of Final Trim Grader Operator & Machine GD655-5 as per Quote 16/8/22 This is to go through WALGA Preferred Supplier Program - 22/02/23 to 28/02/23	-22673.20
EFT7723	BUSSELTON ADVANCED DRIVER TRAINING	MC Licence for Works Crew Training	-2895.00
EFT7724	ALLAN'S BOBCAT & TRUCK HIRE	Grave Digging with excavator at Cuballing Cemetery	-440.00
EFT7725	ANTHONY ROBERT STEER	Reimbursement of electricity (Utilities Allowance) for the 2022/2023 year. Account Period - 13/10/2022 to 09/12/2022	-551.66
EFT7726	BURGESS RAWSON (WA) PTY LTD	Water Consumption, Cuballing War Memorial. 2022/2023 Period = 25/11/2022 to 02/02/2023	-255.37
EFT7727	BEST OFFICE SYSTEMS	Monthly photocopier charges. 2022/2023 - February Charges 2023	-1675.08
EFT7728	C&D CUTRI	Install all Precast headwalls and culverts Cuballing East road WSF007	-6435.00
EFT7729	CORSIGN (WA) PTY LTD	2 x RTR signs as per quote	-2681.91
EFT7730	CUBY TAVERN	Councillor Salads - February 2023 Council Meeting (1 x Potato Bake, 1 x Garden Salad)	-100.00
EFT7731	EXTERIA STREET & PARK OUTFITTERS	Supply an Aluminium Sports Picnic Set to be bolted to concrete slab & including packaging	-3945.70
EFT7732	GREAT SOUTHERN FUEL SUPPLIES	Bulk diesel fuel delivery	-14024.43
EFT7733	H+H ARCHITECTS	Additional site visits by project manager. Based on progress to date and the requirement for additional scrutiny of the project we estimate another 5 site visits will be required for a total of 10 invoiced visits.	-1067.00
EFT7734	ITR PACIFIC PTY LTD	80 x Grader Blades and 5 x bolt sets as per quote 571227	-13579.50
EFT7735	KALEXPRESS & QUALITY TRANSPORT	Freight charges - dent road floodway materials	-124.14
EFT7736	LOCAL GOVERNMENT WORKS ASSOCIATION OF WA INC	Membership to Local Government Works Association – Manager of Works and Works Supervisor	-200.00
EFT7737	LO-GO APPOINTMENTS	Relief officer to fill the Administration Officer Position for clearance of annual and long service leave until approximately March 31 2023.	-4857.99

EFT7738	MELCHIORRE PLUMBING	Lower water meter & install retic valve	-1509.09
	AND GAS		
EFT7739	NARROGIN CARPETS AND CURTAINS	Supply & install one wood floor plank at the back entrance door	-276.00
EFT7740	REGIONAL RETICULATION AND POOL CARE	Supply & Install reticulations for Turf & Trees as per written quote # 1011	-5554.10
EFT7741	REINFORCED CONCRETE PIPES	12 x 450 class 4 2 x 450 headwalls	-6954.21
EFT7742	RJ & BR HARRIS	Supply of Gravel 15,000m3 @ \$2.20 per m3	-33000.00
EFT7743	TODAY'S BUILDING SERVICES PTY LTD	Certificate of Design Compliance for Rotunda	-1320.00
EFT7744	WALLIS COMPUTER SOLUTIONS	Microsoft 365 business premium	-7176.72
EFT7745	WINC AUSTRALIA PTY LIMITED	Eldon 2 way Desk organiser clear Product Code 86761997	-156.59
EFT7746	G.S. HOBBS CONTRACTING	Hire of Semi water tanker for the Cuballing East Road This is to go Through WALGA Preferred Supplier Program	-19009.65
EFT7747	ADVANCED TRAFFIC MANAGEMENT (WA) PTY LTD Traffic management resources to ensure safe worksite in response to poor driver behaviour. As per schedule of rates		
EFT7748	BMR MECHANICAL PTY LTD	CN047 - 60,000km service Isuzu Prime Mover 2019	-1285.42
EFT7749	BUILDERS REGISTRATION BOARD BUILDING COMMISSION	February 2023 - building services levy remittance advice	-56.65
EFT7750	CLOUD PAYMENT GROUP	Payments from Cloud Payment Group - Month of February 2023	-2079.86
EFT7751	CORSIGN (WA) PTY LTD	12 x 600x600 Prepare to Stop Signs	-211.20
EFT7752	CUBY ROADHOUSE	Monthly account – February Account	-684.38
EFT7753	DANIEL JAMES PANETTA	Reimbursement for Police Clearance	-58.70
EFT7754	DEWS MINI EXCAVATIONS	Excavator Hire for Precast headwalls and pipe extensions estimate 6 days WSF007	-9570.00
EFT7755	G.S. HOBBS CONTRACTING	Hire of Final Trim Grader Operator & Machine GD655-5 as per Quote 16/8/22 This is to go through WALGA Preferred Supplier Program	-21131.00
EFT7756	GREAT SOUTHERN FUEL SUPPLIES	Bulk diesel fuel delivery	-8461.82
EFT7757	GREAT SOUTHERN WASTE DISPOSAL	Rubbish Removal - Recycling Service x 258 @ \$3.86 each	-6646.38
EFT7758	HERSEY SAFETY PTY LTD	List of Products as per delivery dockets attached 48692,48693,48694,48695	-1746.75
EFT7759	KALEXPRESS & QUALITY TRANSPORT	Corsign products for RTR 052 Contine Siding Floodway Signage - Freight Charges	-301.46
EFT7760	LG CORPORATE SOLUTIONS PTY LTD	Assist with 2022 Audit - Site Visit 28th - 30th November Travel, food and accommodation at cost	-12376.55

EFT7761	LOCAL GOVERNMENT PROFESSIONALS AUSTRALIA	Finance professionals conference 2023 for DCEO	-930.00
EFT7762	LAWN DOCTOR	Supply 470 metres squared of Kikuyu Roll-on Turf with delivery to metro depot as per written quote	-4303.00
EFT7763	LO-GO APPOINTMENTS	Relief officer to fill the Administration Officer Position for clearance of annual and long service leave until approximately March 31 2023.	-4857.99
EFT7764	METROCOUNT	1 x 100m roll of rubber tube 1 x centre line flap kit 10 pack 10 x vent plugs 10 x battery packs	-1551.00
EFT7765	MARKET CREATIONS	Website design, refresh, and marketing consultancy services. As per proposal #IH89	-5472.50
EFT7766	MCDOUGALL WELDMENTS	Remove and Replace existing Quick coupler lugs on loader rake and overhaul hydraulics	-3927.30
EFT7767	NARROGIN EARTHMOVING AND CONCRETE	Hire of 2 x Semi Side Tippers and Prime mover	-55955.35
EFT7768	NARROGIN TOYOTA & MAZDA	60,000km Service on OCN Prado	-1564.24
EFT7769	NARELLE GAY ROWE	Reimbursement for Police Clearance	-58.70
EFT7770	NARROGIN COUNTRY FRESH MEATS	Council Meeting 15 February 2023 - 12 x Satay Sticks & 10 x Scotch Fillet Steaks	-142.85
EFT7771	PYNC INVASIVE ANIMAL CONTROL	Disposal of stray cat with no microchip	-75.00
EFT7772	PARRYS NARROGIN	2 pairs long work pants. 2 pairs hi-vis Shirts	-872.65
EFT7773	STALLION HOMES	February 2023 Progress Claim for Works Completed at the Cuballing Independent Living Units	-112022.14
EFT7774	ZIRCODATA PTY LTD	Monthly Storage Fees - Period 26/01/2023 to 25/02/2023	-17.56
EFT7775	BMR MECHANICAL PTY LTD	CN047 - 60,000km service Isuzu Prime Mover 2019	-210.27
EFT7776	LETS TALK FLOWERS	2x Anzac Day Wreaths Plus delivery to Narrogin As per quote	-260.00
EFT7777	G.S. HOBBS CONTRACTING	Hire of Final Trim Grader Operator & Machine GD655-5 as per Quote 16/8/22 This is to go through WALGA Preferred Supplier Program	-14003.01
EFT7778	ADVANCED TRAFFIC MANAGEMENT (WA) PTY LTD	Traffic management resources to ensure safe worksite in response to poor driver behaviour. As per schedule of rates	-17498.26
EFT7779	ALLAN'S BOBCAT & TRUCK HIRE	Supply & Install 35m2 Pad & Paving	-3476.00
EFT7780	CANNON HYGIENE AUSTRALIA PTY LTD	Sanitary bin service - twice yearly	-1573.97
EFT7781	CORSIGN (WA) PTY LTD	Signs as per quote from Main Roads review	-2082.30

EFT7782	CUBALLING BUILDING COMPANY	Removal of Existing Picnic Shelter	-990.00
EFT7783	EDGE PLANNING & PROPERTY	Town planning service - planning services January 2023	-658.35
EFT7784	EXTERIA STREET & PARK OUTFITTERS	Supply an Aluminium Sports Picnic Set to be bolted to concrete slab & including packaging - Delivery	-132.00
EFT7785	FARMWORKS NARROGIN	900m of Horse sighter wire	-616.00
EFT7786	GREAT SOUTHERN FUEL SUPPLIES	Bulk diesel fuel delivery	-5672.97
EFT7787	H+H ARCHITECTS	Additional site visits by project manager. Based on progress to date and the requirement for additional scrutiny of the project we estimate another 5 site visits will be required for a total of 10 invoiced visits.	-786.50
EFT7788	HARWOOD CONTRACTING SERVICES	Supply 1.5 cubic metres of Garden bed soil & 1.5 cubic metres of Bushland mulch	-363.00
EFT7789	IPEC PTY LTD (TOLL)	Monthly freight charges - March 2023	-24.17
EFT7790	KALEXPRESS & QUALITY TRANSPORT	Freight Charges for ITR Western Australian for CAT Grader - CN387	-2427.03
EFT7791	MELCHIORRE PLUMBING AND GAS	Repairs to Ice Machine in Depot	-932.58
EFT7792	NARROGIN EARTHMOVING AND CONCRETE	Concrete Slabs for Gazebo & Picnic Shelter	-17839.80
EFT7793	NARROGIN PACKAGING AND MOTORCYCLES & ACCESSORIES	13 mm end plugs 20 of for retic at memorial	-6.00
EFT7794	NARROGIN EMBROIDERY	10 x shirts for Shire Logo and Name embroidery	-28.00
EFT7795	SHIRE OF NARROGIN	Disposal of Kerbside Collection Waste	-3669.30
EFT7796	WESTRAC	Service cat vibe roller 500hr p204	-1408.03
EFT7797	G.S. HOBBS CONTRACTING	Hire of Final Trim Grader Operator & Machine GD655-5 as per Quote 16/8/22 This is to go through WALGA Preferred Supplier Program	-16027.00
20194	SHIRE OF CUBALLING	Coles card	-335.30
20194	SHIRE OF CUBALLING	Petty cash	-173.25
20195	WATER CORPORATION	Water charges - commercial/private standpipe at Ridely street Cuballing lot 301 res 10329	-23604.15
20196	SYNERGY	Electricity charges - Lot 470 ridley street Cuballing Cuballing skatepark	-164.70
20197	SYNERGY	Street Lighting x 43 Street Light Charges 25/01/2023 to 24/02/2023	-705.39
20198	WATER CORPORATION	Water charges - private standpipe at Francis Street Narrogin fl lot road res opp l63	-3016.63
DD3448.1	HOSTPLUS SUPER	Payroll deductions	-834.13
DD3448.2	AWARE SUPER PTY LTD	Payroll deductions	-4097.37

DD3448.3	MATRIX SUPERANNUATION	Superannuation contributions	-325.36
DD3448.4	AUSTRALIAN SUPER	Payroll deductions	-1884.07
DD3448.5	COLONIAL FIRST STATE	Superannuation contributions	-575.71
DD3448.6	MLC SUPER FUND	Superannuation contributions	-241.00
DD3448.7	PRIME SUPER	Superannuation contributions	-377.29
DD3462.1	NATIONAL AUSTRALIA BANK	Credit Card Transactions – February 2023	-6253.01
DD3468.1	HOSTPLUS SUPER	Payroll deductions	-1786.16
DD3468.2	AWARE SUPER PTY LTD	Payroll deductions	-4148.64
DD3468.3	MATRIX SUPERANNUATION	Superannuation contributions	-364.41
DD3468.4	AUSTRALIAN SUPER	Payroll deductions	-2054.50
DD3468.5	COLONIAL FIRST STATE	Superannuation contributions	-1235.83
DD3468.6	MLC SUPER FUND	Superannuation contributions	-222.28
DD3468.7	PRIME SUPER	Superannuation contributions	-234.96
PAYROLL	SHIRE OF CUBALLLING	WAGES 01/03/23 – 14/03/23	-53554.90
DD3473.1	TELSTRA	New Iphone for DCEO and Mobile Charges	-3780.86
DD3474.1	TELSTRA	Phone Charges – Landlines	-280.97
DD3475.1	TELSTRA	SMS Harvest ban Services – March 2023	-128.81
DD3476.1	IINET LIMITED	Monthly internet services - CEO residence	-89.99
DD3488.1	AUSTRALIAN COMMUNICATIONS AND	Annual fee for Mt Shaddick	-114.00
	MEDIA AUTHORITY		
DD3491.1	AWARE SUPER PTY LTD	Payroll deductions	-4790.31
DD3491.2	MATRIX SUPERANNUATION	Superannuation contributions	-279.81
DEDUCTION	MATRIX SUPERANNUATION	Payroll deductions	83.35
DD3491.3	AUSTRALIAN SUPER	Payroll deductions	-2059.37
DD3491.4	HOSTPLUS SUPER	Superannuation contributions	-582.55
DD3491.5	MYNORTH SUPER	Superannuation contributions	-126.64
DD3491.6	COLONIAL FIRST STATE	Superannuation contributions	-241.00
DD3491.7	MLC SUPER FUND	Superannuation contributions	-214.82
PAYROLL	SHIRE OF CUBALLING	WAGES 15/03/23 – 28/03/23	-42777.87
DD3491.8	PRIME SUPER	Superannuation contributions	-241.00
		TOTAL	-721181.00

CREDIT CARD TRANSACTIONS

SUPPLIER	DETAIL OF PURCHASE	TOTAL
Quest – Perth Ascot	Accommodation for LG Professionals CEO Connections Forum	\$283.22
Grill'd	Dinner for LG Professionals CEO Connections Forum	\$29.40
Cuballing Tavern	Councillor Dinners for Council Meeting	\$309.00
Fortune French Hot Bread Bakery	Morning Tea for Admin Officer Last Day	\$95.40
Town of Cambridge – Railway Parade	Parking Ticket for Meeting with LGIS	\$5.80
Kolor Kode	Stickers for Record Files	\$67.10
Coles – Narrogin	Council Refreshments – Coffee, Lollies, etc	\$48.45
Fortune French Hot Bread Bakery	Morning Tea for DCEO Last Day	\$57.10
Coles – Narrogin	Fruit – DCEO Farewell Morning Tea	\$8.90
Australia Post	Annual PO Box Renewal	\$105.00
Seek	Advertising for Admin Officer Position	\$357.50
Aussie Broadband	Monthly Internet Services	\$79.00
WA Local Government Association	Registration for Transport and Roads Forum	\$70.00
Giant – Mandurah	Quadlock Iphone Case for MWS Phone	\$34.99
Kenmag PL	Screen Protector for MWS Phone	\$25.00
y	Total	1575.86

PETTY CASH								
Item details	Refreshments	Depot	Office Maintenance	Staff Expenses	Admin Stationary	GST10%	Total	
	04105	J1668	J4114		04231			
Stationary/postage					41.20	3.74	\$41.20	
Outside Staff Goods		9.90				0.90	9.90	
Staff	42.50			312		1.09	354.50	
						Total	405.60	
						h on Hand	294.40	
					G	rand total	700.00	

Item details	Refreshments	Works	Office Maintenance	Events	Events	GST10 %	Total
	04105		J4114	J132C	104242 0.5		
Groceries - Council Refreshments	\$163.10					6.74	\$163.10
Groceries – Thank a Volunteer Day				57.50		4.76	\$57.50
Groceries – Community Consult					84.75	3.19	\$84.75
Misc (Cleaning Supplies)			\$23.50			1.45	\$23.50
Works – Outside Staff Goods		13.40				0.73	\$13.40
			•		To	otal	\$342.25
				Т	otal on Han	d	\$157.75
				I	Gran	d total	\$500.00

9.1.2 Statement of Financial Activity

Applicant: N/A
File Ref. No: ADM214
Disclosure of Interest: Nil

Date: 13 April 2023

Author: Narelle Rowe, Deputy Chief Executive Officer Attachments: 9.1.2A Statement of Financial Activity

Summary

Council is to consider the Statement of Financial Activity for March 2023.

<u>Background</u>

As per the Financial Management Regulation 34 each Local Government is to prepare each month a statement of financial activity reporting on the sources and applications of funds, as set out in the annual budget under regulation 22(1) (d), for that month with the following detail.

- The annual budget estimates,
- The operating revenue, operating income, and all other income and expenses,
- Any significant variations between year to date income and expenditure and the relevant budget provisions to the end of the relevant reporting period,
- Identify any significant areas where activities are not in accordance with budget estimates for the relevant reporting period,
- Provide likely financial projections to 30 June for those highlighted significant variations and their effect on the end of year result,
- Include an operating statement, and
- Any other required supporting notes.

Comment

A detailed breakdown of variances provided within the Budget Review tabled for Council endorsement.

Strategic Implications – Nil

Statutory Environment - Nil

Policy Implications - Nil

Financial Implications - Nil

Economic Implication - Nil

Environmental Considerations – Nil

Consultation - Nil

Options

Council may resolve:

- 1. the Officer's Recommendation; or
- 2. not to receive the Statement of Financial Activity.

OFFICER'S RECOMMENDATION:

That the Statement of Financial Activity, as included at Attachment 9.1.2A for the Shire of Cuballing for period ending 31 March 2023 be received.

SHIRE OF CUBALLING

MONTHLY FINANCIAL REPORT

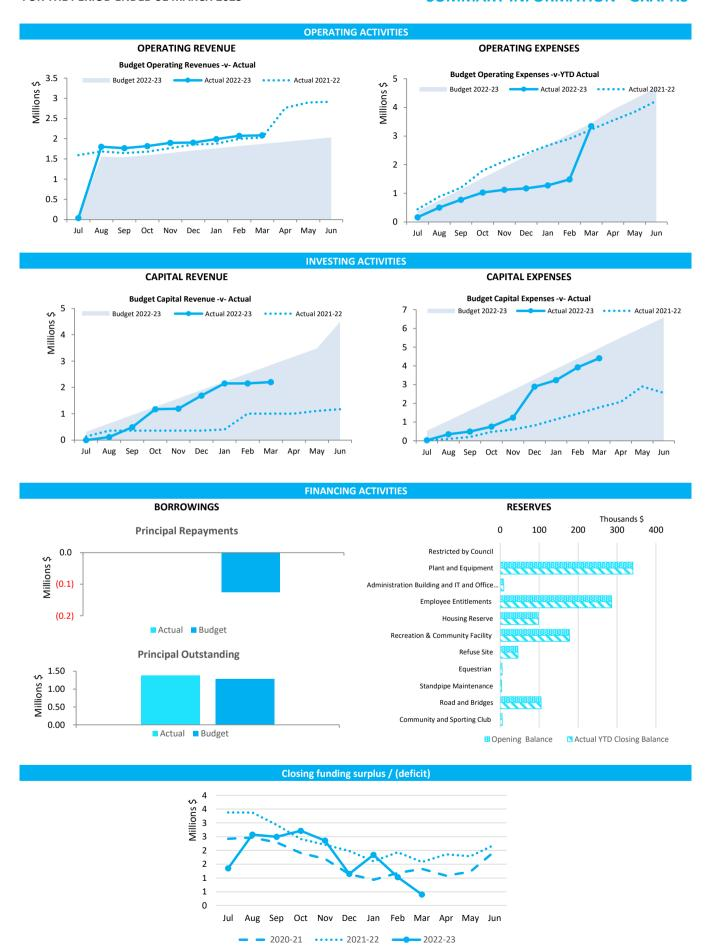
(Containing the Statement of Financial Activity)
For the period ending 31 March 2023

LOCAL GOVERNMENT ACT 1995 LOCAL GOVERNMENT (FINANCIAL MANAGEMENT) REGULATIONS 1996

TABLE OF CONTENTS

Statement	of Financial Activity by Nature or Type	5
Basis of Pre	paration	6
Note 1	Statement of Financial Activity Information	7
Note 2	Cash and Financial Assets	8
Note 3	Receivables	9
Note 4	Other Current Assets	10
Note 5	Payables	11
Note 6	Disposal of Assets	12
Note 7	Capital Acquisitions	13
Note 8	Borrowings	15
Note 9	Reserve Accounts	16
Note 10	Other Current Liabilities	17
Note 11	Operating grants and contributions	18
Note 12	Non operating grants and contributions	19
Note 13	Trust Fund	20
Note 14	Budget Amendments	21
Note 15	Explanation of Material Variances	22

SUMMARY INFORMATION - GRAPHS



This information is to be read in conjunction with the accompanying Financial Statements and Notes.

Funding surplus / (deficit) Components

Funding surplus / (deficit) YTD YTD Adopted Var. \$ Budget Actual **Budget** (b)-(a) (a) (b) \$1.51 M \$1.51 M \$1.49 M (\$0.02 M) **Opening** Closing (\$0.30 M) (\$0.78 M) \$0.40 M \$1.18 M Refer to Statement of Financial Activity

Cash and cash equivalents
\$1.99 M % of total
Unrestricted Cash \$0.21 M 10.7%
Restricted Cash \$1.77 M 89.3%

Refer to Note 2 - Cash and Financial Assets

Key Operating Activities

Amount attributable to operating activities

Rates Revenue

YTD Actual \$1.43 M % Variance

YTD Budget \$1.38 M 3.5%

Refer to Statement of Financial Activity

Operating Grants and Contributions

YTD Actual \$0.38 M % Variance

YTD Budget \$0.33 M 15.1%

Refer to Note 11 - Operating Grants and Contributions

Fees and Charges

YTD Actual \$0.21 M % Variance

YTD Budget \$0.11 M 89.4%

Refer to Statement of Financial Activity

Key Investing Activities

Amount attributable to investing activities

Adopted Budget Budget (a) (b) (\$1.83 M) (\$2.10 M) (\$1.94 M) \$0.15 M

Refer to Statement of Financial Activity

 Proceeds on sale

 YTD Actual
 \$0.26 M
 %

 Adopted Budget
 \$0.25 M
 3.2%

 Refer to Note 6 - Disposal of Assets

Asset Acquisition

YTD Actual \$4.41 M % Spent

Adopted Budget \$6.58 M (33.0%)

Refer to Note 7 - Capital Acquisitions

Capital Grants

YTD Actual \$2.20 M % Received

Adopted Budget \$4.50 M (51.0%)

Refer to Note 7 - Capital Acquisitions

Key Financing Activities

Amount attributable to financing activities

Adopted Budget Budget (a) (b) (b)-{a) S0.75 M \$0.00 M \$0.41 M \$0.41 M

Principal repayments \$0.00 M
Interest expense (\$0.00 M)
Principal due \$1.37 M
Refer to Note 8 - Borrowings

Reserves
Reserves balance \$1.08 M
Interest earned \$0.00 M

Refer to Note 9 - Cash Reserves

This information is to be read in conjunction with the accompanying Financial Statements and notes.

KEY TERMS AND DESCRIPTIONS FOR THE PERIOD ENDED 31 MARCH 2023

NATURE OR TYPE DESCRIPTIONS

REVENUE

RATES

All rates levied under the *Local Government Act 1995*. Includes general, differential, specified area rates, minimum rates, interim rates, back rates, ex-gratia rates, less discounts and concessions offered. Excludes administration fees, interest on instalments, interest on arrears, service charges and sewerage rates.

OPERATING GRANTS, SUBSIDIES AND CONTRIBUTIONS

Refers to all amounts received as grants, subsidies and contributions that are not non-operating grants.

NON-OPERATING GRANTS, SUBSIDIES AND CONTRIBUTIONS

Amounts received specifically for the acquisition, construction of new or the upgrading of identifiable non financial assets paid to a local government, irrespective of whether these amounts are received as capital grants, subsidies, contributions or donations.

REVENUE FROM CONTRACTS WITH CUSTOMERS

Revenue from contracts with customers is recognised when the local government satisfies its performance obligations under the contract.

FEES AND CHARGES

Revenues (other than service charges) from the use of facilities and charges made for local government services, sewerage rates, rentals, hire charges, fee for service, photocopying charges, licences, sale of goods or information, fines, penalties and administration fees. Local governments may wish to disclose more detail such as rubbish collection fees, rental of property, fines and penalties, and other fees and charges.

SERVICE CHARGES

Service charges imposed under *Division 6 of Part 6 of the Local Government Act 1995*. *Regulation 54 of the Local Government (Financial Management) Regulations 1996* identifies these as television and radio broadcasting, underground electricity and neighbourhood surveillance services. Exclude rubbish removal charges.

INTEREST EARNINGS

Interest and other items of a similar nature received from bank and investment accounts, interest on rate instalments, interest on rate arrears and interest on debtors.

OTHER REVENUE / INCOME

Other revenue, which can not be classified under the above headings, includes dividends, discounts, rebates, reimbursements etc.

PROFIT ON ASSET DISPOSAL

Excess of assets received over the net book value for assets on their disposal.

EXPENSES

EMPLOYEE COSTS

All costs associated with the employment of person such as salaries, wages, allowances, benefits such as vehicle and housing, superannuation, employment expenses, removal expenses, relocation expenses, worker's compensation insurance, training costs, conferences, safety expenses, medical examinations, fringe benefit tax, etc.

MATERIALS AND CONTRACTS

All expenditures on materials, supplies and contracts not classified under other headings. These include supply of goods and materials, legal expenses, maintenance agreements, communication expenses, advertising expenses, membership, periodicals, publications, hire expenses, rental, postage and freight etc. Local governments may wish to disclose more detail such as contract services, consultancy, information technology, rental or lease expenditures.

UTILITIES (GAS, ELECTRICITY, WATER)

Expenditures made to the respective agencies for the provision of power, gas or water. Exclude expenditures incurred for the reinstatement of roadwork on behalf of these agencies.

INSURANCE

All insurance other than worker's compensation and health benefit insurance included as a cost of employment.

LOSS ON ASSET DISPOSAL

Shortfall between the value of assets received over the net book value for assets on their disposal.

DEPRECIATION ON NON-CURRENT ASSETS

Depreciation expense raised on all classes of assets. Excluding Land.

INTEREST EXPENSES

Interest and other costs of finance paid, including costs of finance for loan debentures, overdraft accommodation and refinancing expenses.

OTHER EXPENDITURE

Statutory fees, taxes, allowance for impairment of assets, member's fees or State taxes. Donations and subsidies made to community groups.

STATEMENT OF FINANCIAL ACTIVITY FOR THE PERIOD ENDED 31 MARCH 2023

BY NATURE OR TYPE

	Ref Note	Adopted Budget	YTD Budget (b)	YTD Actual (c)	Variance \$ (c) - (b)	Variance % ((c) - (b))/(b)	Var.
		\$	\$	\$	\$	%	
Opening funding surplus / (deficit)	1(c)	1,506,177	1,506,177	1,489,634	(16,543)	(1.10%)	
Revenue from operating activities							
Rates		1,378,840	1,378,840	1,427,228	48,388	3.51%	
Operating grants, subsidies and contributions	11	441,431	331,038	380,932	49,894	15.07%	A
Fees and charges		149,696	112,176	212,443	100,267	89.38%	A
Interest earnings		11,300	8,451	27,801	19,350	228.97%	A
Other revenue		42,930	32,184	27,688	(4,496)	(13.97%)	
Profit on disposal of assets	6	8,833	8,833	6,750	(2,083)	(23.58%)	
		2,033,030	1,871,522	2,082,842	211,320	11.29%	
Expenditure from operating activities							
Employee costs		(1,234,563)	(925,506)	(729,916)	195,590	21.13%	A
Materials and contracts		(1,174,371)	(881,841)	(603,742)	278,099	31.54%	A
Utility charges		(62,635)	(46,827)	(74,922)	(28,095)	(60.00%)	•
Depreciation on non-current assets		(2,035,605)	(1,526,634)	(1,650,459)	(123,825)	(8.11%)	
Interest expenses		(47,954)	(28,225)	1,871	30,096	106.63%	A
Insurance expenses		(161,952)	(121,347)	(178,687)	(57,340)	(47.25%)	•
Other expenditure		(61,810)	(46,332)	(44,488)	1,844	3.98%	
Loss on disposal of assets	6	(116,000)	(18,500)	(64,671)	(46,171)	(249.57%)	•
		(4,894,890)	(3,595,212)	(3,345,014)	250,198	(6.96%)	
Non-cash amounts excluded from operating activities	1(a)	2,142,772	1,536,301	1,708,380	172,079	11.20%	A
Amount attributable to operating activities		(719,088)	(187,389)	446,208	633,597	(338.12%)	
Investing activities							
Proceeds from non-operating grants, subsidies and contributions	12	4,496,101	2,851,380	2,204,801	(646,579)	(22.68%)	•
Proceeds from disposal of assets	6	250,000	0	258,079	258,079	0.00%	A
Payments for property, plant and equipment and infrastructure	7	(6,580,923)	(4,949,676)	(4,407,245)	542,431	10.96%	A
Amount attributable to investing activities		(1,834,822)	(2,098,296)	(1,944,365)	153,931	(7.34%)	
Financing Activities							
Proceeds from new debentures	8	440,000	0	407,025	407,025	0.00%	A
Transfer from reserves	9	444,887	0	0	0	0.00%	
Repayment of debentures	8	(124,980)	0	0	0	0.00%	
Transfer to reserves	9	(14,245)	0	0	0	0.00%	
Amount attributable to financing activities		745,662	0	407,025	407,025	0.00%	
Closing funding surplus / (deficit)	1(c)	(302,071)	(779,508)	398,502	1,178,010	151.12%	

KEY INFORMATION

▲▼ Indicates a variance between Year to Date (YTD) Budget and YTD Actual data as per the adopted materiality threshold.

Refer to Note 15 for an explanation of the reasons for the variance.

This statement is to be read in conjunction with the accompanying Financial Statements and Notes.

BASIS OF PREPARATION

BASIS OF PREPARATION

The financial report has been prepared in accordance with Australian Accounting Standards (as they apply to local governments and not-for-profit entities) and interpretations of the Australian Accounting Standards Board, and the *Local Government Act 1995* and accompanying Regulations.

The *Local Government Act 1995* and accompanying Regulations take precedence over Australian Accounting Standards where they are inconsistent.

The Local Government (Financial Management) Regulations 1996 specify that vested land is a right-of-use asset to be measured at cost, and is considered a zero cost concessionary lease. All right-of-use assets under zero cost concessionary leases are measured at zero cost rather than at fair value, except for vested improvements on concessionary land leases such as roads, buildings or other infrastructure which continue to be reported at fair value, as opposed to the vested land which is measured at zero cost. The measurement of vested improvements at fair value is a departure from AASB 16 which would have required the Shire to measure any vested improvements at zero cost.

Accounting policies which have been adopted in the preparation of this financial report have been consistently applied unless stated otherwise. Except for cash flow and rate setting information, the financial report has been prepared on the accrual basis and is based on historical costs, modified, where applicable, by the measurement at fair value of selected non-current assets, financial assets and liabilities.

THE LOCAL GOVERNMENT REPORTING ENTITY

All funds through which the Shire controls resources to carry on its functions have been included in the financial statements forming part of this financial report.

All monies held in the Trust Fund are excluded from the financial statements. A separate statement of those monies appears at Note 13 to these financial statements.

SIGNIFICANT ACCOUNTING POLICES

CRITICAL ACCOUNTING ESTIMATES

The preparation of a financial report in conformity with Australian Accounting Standards requires management to make judgements, estimates and assumptions that effect the application of policies and reported amounts of assets and liabilities, income and expenses.

The estimates and associated assumptions are based on historical experience and various other factors believed to be reasonable under the circumstances; the results of which form the basis of making the judgements about carrying values of assets and liabilities not readily apparent from other sources.

Actual results may differ from these estimates.

The balances, transactions and disclosures impacted by accounting estimates are as follows:

- estimation of fair values of certain financial assets
- estimation of fair values of fixed assets shown at fair value
- impairment of financial assets

GOODS AND SERVICES TAX

Revenues, expenses and assets are recognised net of the amount of GST, except where the amount of GST incurred is not recoverable from the Australian Taxation Office (ATO). Receivables and payables are stated inclusive of GST receivable or payable. The net amount of GST recoverable from, or payable to, the ATO is included with receivables or payables in the statement of financial position.

Cash flows are presented on a gross basis. The GST components of cash flows arising from investing or financing activities which are recoverable from, or payable to, the ATO are presented as operating cash flows.

ROUNDING OFF FIGURES

All figures shown in this statement are rounded to the nearest dollar.

PREPARATION TIMING AND REVIEW

Date prepared: All known transactions up to 12 April 2023

(a) Non-cash items excluded from operating activities

The following non-cash revenue and expenditure has been excluded from operating activities within the Statement of Financial Activity in accordance with *Financial Management Regulation 32*.

Non-cash items excluded from operating activities	Notes	Adopted Budget	YTD Budget (a)	YTD Actual (b)
		\$	\$	\$
Adjustments to operating activities				
Less: Profit on asset disposals	6	(8,833)	(8,833)	(6,750)
Add: Loss on asset disposals	6	116,000	18,500	64,671
Add: Depreciation on assets		2,035,605	1,526,634	1,650,459
Total non-cash items excluded from operating activities	•	2,142,772	1,536,301	1,708,380

(b) Adjustments to net current assets in the Statement of Financial Activity

The following current assets and liabilities have been excluded			Last	Year
from the net current assets used in the Statement of Financial		Adopted Budget	Year	to
Activity in accordance with Financial Management Regulation		Opening	Closing	Date
32 to agree to the surplus/(deficit) after imposition of general rates.		30 June 2022	30 June 2022	31 March 2023
	•			
Adjustments to net current assets				
Less: Reserves - restricted cash	9	(1,078,080)	(1,078,080)	(1,078,080)
Add: Borrowings	8	124,980	84,310	84,310
Add: Provisions employee related provisions	10	260,765	270,754	270,754
Total adjustments to net current assets		(692,335)	(723,016)	(723,016)
(c) Net current assets used in the Statement of Financial Activity				
Current assets				
Cash and cash equivalents	2	3,007,541	3,007,541	1,985,769
Rates receivables	3	144,603	144,603	196,965
Receivables	3	126,456	163,706	111,719
Other current assets	4	5,613	13,432	13,432
Less: Current liabilities				
Payables	5	(5,732)	(67,344)	(137,076)
Borrowings	8	(124,980)	(84,310)	(84,310)
Contract liabilities	10	(694,224)	(694,224)	(694,224)
Provisions	10	(260,765)	(270,754)	(270,754)
Less: Total adjustments to net current assets	1(b)	(692,335)	(723,016)	(723,016)
Closing funding surplus / (deficit)		1,506,177	1,489,634	398,502

CURRENT AND NON-CURRENT CLASSIFICATION

In the determination of whether an asset or liability is current or non-current, consideration is given to the time when each asset or liability is expected to be settled. Unless otherwise stated assets or liabilities are classified as current if expected to be settled within the next 12 months, being the Council's operational cycle.

				Total			Interest	Maturity
Description	Classification	Unrestricted	Restricted	Cash	Trust	Institution	Rate	Date
		\$	\$	\$	\$			
Municipal Cash at Bank		210,673	105,546	316,219		NAB	TBA	N/A
Municpal Cash Investments (Online	and at call account)	0	588,678	588,678		NAB	TBA	N/A
Term Deposits		2,092	1,078,080	1,080,172		NAB	TBA	TBA
Petty Cash		700	0	700		N/A	N/A	N/A
Total		213,465	1,772,304	1,985,769	0			
Comprising								
Cash and cash equivalents		213,465	1,772,304	1,985,769	0			
		213,465	1,772,304	1,985,769	0			

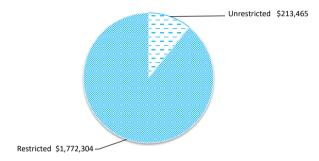
KEY INFORMATION

Cash and cash equivalents include cash on hand, cash at bank, deposits available on demand with banks and other short term highly liquid investments with original maturities of three months or less that are readily convertible to known amounts of cash and which are subject to an insignificant risk of changes in value. Bank overdrafts are reported as short term borrowings in current liabilities in the statement of net current assets.

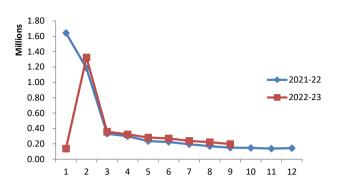
The local government classifies financial assets at amortised cost if both of the following criteria are met:

- the asset is held within a business model whose objective is to collect the contractual cashflows, and
- the contractual terms give rise to cash flows that are solely payments of principal and interest.

Financial assets at amortised cost held with registered financial institutions are listed in this note other financial assets at amortised cost are provided in Note 4 - Other assets.



Rates receivable	30 June 2022	31 Mar 2023
	\$	\$
Opening arrears previous years	143,603	144,603
Levied this year	1,012,792	1,427,228
Less - collections to date	(1,011,792)	(1,374,866)
Gross rates collectable	144,603	196,965
Net rates collectable	144,603	196,965
% Collected	87.5%	87.5%



Receivables - general	Credit	Current	30 Days	60 Days	90+ Days	Total
	\$	\$	\$	\$	\$	\$
Receivables - general	(153)	58,417	0	168	1,744	60,176
Percentage	(0.3%)	97.1%	0%	0.3%	2.9%	
Balance per trial balance						
Sundry receivable						60,176
GST receivable						51,543
Total receivables general outstanding						111,719

Amounts shown above include GST (where applicable)

KEY INFORMATION

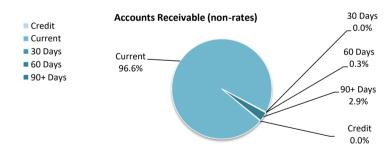
Trade and other receivables include amounts due from ratepayers for unpaid rates and service charges and other amounts due from third parties for goods sold and services performed in the ordinary course of business.

Trade receivables are recognised at original invoice amount less any allowances for uncollectable amounts (i.e. impairment). The carrying amount of net trade receivables is equivalent to fair value as it is due for settlement within 30 days.

Classification and subsequent measurement

Receivables which are generally due for settlement within 30 days except rates receivables which are expected to be collected within 12 months are classified as current assets. All other receivables such as, deferred pensioner rates receivable after the end of the reporting period are classified as non-current assets.

Trade and other receivables are held with the objective to collect the contractual cashflows and therefore the Shire measures them subsequently at amortised cost using the effective interest rate method.



OPERATING ACTIVITIES NOTE 4 OTHER CURRENT ASSETS

	Opening Balance	Asset Increase	Asset Reduction	Closing Balance			
Other current assets	1 July 2022		31	31 March 2023			
	\$	\$	\$	\$			
Inventory							
Fuel	13,432	0	0	13,432			
Total other current assets	13,432	0	0	13,432			

Amounts shown above include GST (where applicable)

KEY INFORMATION

Inventory

Inventories are measured at the lower of cost and net realisable value.

Net realisable value is the estimated selling price in the ordinary course of business less the estimated costs of completion and the estimated costs necessary to make the sale.

Payables - general	Credit	Current	30 Days	60 Days	90+ Days	Total
	\$	\$	\$	\$	\$	\$
Payables - general	0	0	0	0	0	0
Percentage	0%	0%	0%	0%	0%	
Balance per trial balance						
Sundry creditors						(16,630)
Accrued salaries and wages						0
ATO liabilities						49,247
Bonds & Deposits						104,459
Total payables general outstanding						137,076

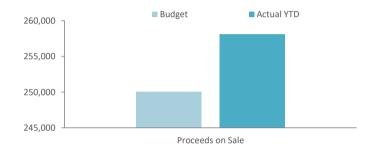
Amounts shown above include GST (where applicable)

KEY INFORMATION

their short-term nature.

Trade and other payables represent liabilities for goods and services provided to the Shire prior to the end of the period that are unpaid and arise when the Shire becomes obliged to make future payments in respect of the purchase of these goods and services. The amounts are unsecured, are recognised as a current liability and are normally paid within 30 days of recognition. The carrying amounts of trade and other payables are considered to be the same as their fair values, due to

			Budget						
		Net Book				Net Book			
Asset Ref.	Asset description	Value	Proceeds	Profit	(Loss)	Value	Proceeds	Profit	(Loss)
		\$	\$	\$	\$	\$	\$	\$	\$
	Plant and equipment								
	Transport								
	Komatsu Grader	197,500	100,000	0	(97,500)	197,500	132,829	0	(64,671)
	Komatsu Loader	118,500	100,000	0	(18,500)	118,500	125,250	6,750	0
	Toyota Prado	41,167	50,000	8,833	0	0	0	0	0
		357,167	250,000	8,833	(116,000)	316,000	258,079	6,750	(64,671)



INVESTING ACTIVITIES NOTE 7 CAPITAL ACQUISITIONS

Adopted											
Budget	YTD Budget	YTD Actual		YTD Actual							
			Closing	Variance							
\$	\$	\$		\$							
2,047,255	1,547,903	1,032,945	1,532,297	(514,958)							
874,217	655,632	759,479	978,064	103,847							
3,580,451	2,686,894	2,595,829	3,489,386	(91,065)							
55,000	41,247	18,992	32,745	(22,255)							
24,000	18,000	0	6,000	(18,000)							
6,580,923	4,949,676	4,407,245	6,038,492	(542,431)							
\$	\$	\$		\$							
\$	Ś	\$		Ś							
4,496,101	2,851,380	2,204,801	3,849,522	(646,579)							
440,000	0	407,025	847,025	407,025							
250,000	0	258,079	508,079	258,079							
(340,000)		0	(340,000)	0							
(20,000)		0	(20,000)	0							
(84,887)		0	(84,887)	0							
1,839,709	2,098,296	1,537,340	1,278,753	(560,956)							
6,580,923	4,949,676	4,407,245	6,038,492	(542,431)							
	\$ 2,047,255 874,217 3,580,451 55,000 24,000 6,580,923 \$ 4,496,101 440,000 250,000 (340,000) (20,000) (84,887) 1,839,709	\$ \$ \$ \$ \$ 4,496,101 \$ 2,851,380 \$ 440,000 \$ (20,000) \$ (84,887) \$ 1,839,709 \$ 2,098,296	\$ \$ \$ 1,032,945 874,217 655,632 759,479 3,580,451 2,686,894 2,595,829 55,000 41,247 18,992 24,000 18,000 0 6,580,923 4,949,676 4,407,245 \$ \$ \$ \$ 4,496,101 2,851,380 2,204,801 440,000 0 407,025 250,000 0 258,079 (340,000) 0 (20,000) 0 (84,887) 0 1,839,709 2,098,296 1,537,340	Budget YTD Budget YTD Actual Forecast 30 June Closing \$ \$ \$ 2,047,255 1,547,903 1,032,945 1,532,297 874,217 655,632 759,479 978,064 3,580,451 2,686,894 2,595,829 3,489,386 55,000 41,247 18,992 32,745 24,000 18,000 0 6,000 6,580,923 4,949,676 4,407,245 6,038,492 \$ \$ \$ \$ 4,496,101 2,851,380 2,204,801 3,849,522 440,000 0 407,025 847,025 250,000 0 258,079 508,079 (340,000) 0 (340,000) 0 (20,000) (20,000) 0 (20,000) 0 (84,887) 1,839,709 2,098,296 1,537,340 1,278,753							

SIGNIFICANT ACCOUNTING POLICIES

Each class of fixed assets within either plant and equipment or infrastructure, is carried at cost or fair value as indicated less, where applicable, any accumulated depreciation and impairment losses.

Assets for which the fair value as at the date of acquisition is under \$5,000 are not recognised as an asset in accordance with *Financial Management Regulation 17A (5)*. These assets are expensed immediately.

Where multiple individual low value assets are purchased together as part of a larger asset or collectively forming a larger asset exceeding the threshold, the individual assets are recognised as one asset and capitalised.

Initial recognition and measurement for assets held at cost

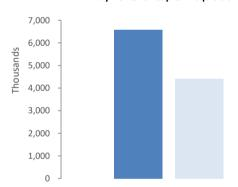
Plant and equipment including furniture and equipment is recognised at cost on acquisition in accordance with *Financial Management Regulation 17A*. Where acquired at no cost the asset is initially recognise at fair value. Assets held at cost are depreciated and assessed for impairment annually.

Initial recognition and measurement between

mandatory revaluation dates for assets held at fair value

In relation to this initial measurement, cost is determined as the fair value of the assets given as consideration plus costs incidental to the acquisition. For assets acquired at zero cost or otherwise significantly less than fair value, cost is determined as fair value at the date of acquisition. The cost of non-current assets constructed by the Shire includes the cost of all materials used in construction, direct labour on the project and an appropriate proportion of variable and fixed overheads.

Payments for Capital Acquisitions



■ YTD Budget
■ YTD Actual

INVESTING ACTIVITIES NOTE 7 CAPITAL ACQUISITIONS (CONTINUED)

Buildings C084 C162 C164 C173 C186 C197 C202 C203 C205	Account Description Aged Persons Accommodation Capital Expense Cuballing Town Hall - Capital Works Building Renewal - Cuballing Cwa Hall	\$ 1,149,064	\$	YTD Actual \$	Variance (Under)/Ove \$
C084 C162 C164 C173 C186 C197 C202 C203 C205	Cuballing Town Hall - Capital Works	1,149,064		\$	\$
C084 C162 C164 C173 C186 C197 C202 C203 C205	Cuballing Town Hall - Capital Works				
C162 C164 C173 C186 C197 C202 C203 C205	Cuballing Town Hall - Capital Works				
C164 C173 C186 C197 C202 C203 C205		2525-	861,795	892,545	30,750
C173 C186 C197 C202 C203 C205	Building Renewal - Cuballing Cwa Hall	250,000	187,497	5,720	(181,777)
C186 C197 C202 C203 C205		293,304	219,969	9,708	(210,261)
C197 C202 C203 C205	Skate Park Refurbishment	15,000	11,250	5,683	(5,567)
C202 C203 C205	Yornaning Dam Stage 4	0	0	6,761	6,761
C203 C205	Yornaning Mountain Bike Track	0	0	1,410	1,410
C205	Cuballing Transfer Station - Surface Water Treatment	0	0	127	127
	Cuballing War Memorial	99,887	74,898	96,066	21,168
	Golf Club Facility Upgrade (Lrci Funds)	0	0	5,009	5,009
J163A	Popanyinning Hall Capital Works	100,000	74,997	0	(74,997)
11057	CCTV Camera's	30,000	30,000	0	(30,000)
I4114D	Administration Office Refurbishment	100,000	80,000	0	(80,000)
12145	Capital Expenditure - Depot Upgrade	10,000	7,497	9,916	2,419
Total Buildings		2,047,255	1,547,903	1,032,945	(514,958)
Furniture & Equi p Nil	pment	0	0	0	•
Total Furniture &	Equipment	0	0	0	0 0
	• •				
Plant & Equipmen					(4 4 00 4)
12411	Two Way system for Plant	20,000	14,994	0	(14,994)
12412	Captial Purchase - Grader	440,000	329,994	407,025	77,031
12414	Capital Purchase - CEO Vehicle Prado GXL	57,717	43,281	0	(43,281)
12419	Capital Expenditure - Plant & Equipment - Loader and Attachmen	350,000	262,494	347,772	85,278
12420	Capital Expenditure - Plant & Equipment - Mower	6,500	4,869	4,682	(187)
Total Plant & Equ	ipment	874,217	655,632	759,479	103,847
Roads					
R001E	Rrg Stratherne Rd 2022/23	210,600	157,914	59,032	(98,882)
R001D	Stratherne Road 2021/22	0	0	9,756	9,756
R129F	Wandering-Narrogin Road 2022/23	269,400	202,032	50,135	(151,897)
RTR014	Contine Siding Floodway	41,750	31,293	122	(31,171)
RTR017	Roads To Recovery Reeds Road Gravel Sheeting	0	0	18,182	18,182
RTR042	Dent Road Floodway	37,424	28,035	1,008	(27,027)
RTR052	Youngs Road Floodway	40,660	30,465	122	(30,343)
RTR056	Lol Gray Soak Road Floodway	74,927	56,178	71,656	15,478
RTR129	R2R Wandering Narrogin Road Final Seal	40,050	30,033	69,444	39,411
R129E	Narrogin Wandering Road 2021/22	0	0	53,627	53,627
BS129	Blackspot - Wandering Narrogin Road	7,000	7,000	0	(7,000)
WSF006	Wheatbelt Secondary Freight Network Cuballing East Road	1,090,148	817,596	1,253,306	435,710
WF006D	Wheatbelt Secondary Freight Network Cuballing East Road-Development	1,090,148	017,390	67,243	67,243
	Wheatbelt Secondary Freight Network 2022/23 Cuby East Road				
WSF007		1,509,832	1,132,353	929,334	(203,019)
WF007D	Wheatbelt Secondary Freight Network 2022/23 Cuby East Road-D	0	0	7,999	7,999
WSF129	Wheatbelt Secondary Freight Narrogin Wandering Road	258,660	193,995	(941)	(194,936)
WF129D Fotal Roads	Wheatbelt Secondary Freight 2022/23 Narrogin Wandering Road	0 3,580,451	0 2,686,894	5,804 2,595,829	5,804 (91,065)
. otal Noaus		3,330, 4 31	2,000,034	2,333,023	(31,003)
Bridges					
11214	Bridge Improvements - Capital Upgrades	55,000	41,247	18,992	(22,255)
Total Bridges		55,000	41,247	18,992	(22,255)
Parks, Ovals & Pla	aygrounds				C
11128	Expenditure - Sporting Club Upgrades	24,000	18,000	0	(18,000)
Total Parks, Ovals		24,000	18,000	0	(18,000)
	_				
		6,580,923	4,949,676		(542,431)

FINANCING ACTIVITIES

NOTE 8

BORROWINGS

Repayments - borrowings

					Prin	cipal	Princ	cipal	Inte	erest
Information on borrowings			New Loans		Repay	ments	Outsta	anding	Repay	yments
Particulars	Loan No.	1 July 2022	Actual	Budget	Actual	Budget	Actual	Budget	Actual	Budget
		\$	\$	\$	\$	\$	\$	\$	\$	\$
Education and welfare										
Aged Accommodation	65	850,000	0	0	0	(68,849)	850,000	781,151	1,097	(37,891)
Transport										
Grader	67	0	407,025	440,000	0	(40,671)	407,025	399,329	19	(7,639)
Other property and services										
Austral Land	64	115,572	0	0	0	(15,460)	115,572	100,112	754	(2,424)
Total		965,572	407,025	440,000	0	(124,980)	1,372,597	1,280,592	1,870	(47,954)
Current borrowings		124,980					84,310			
Non-current borrowings		840,592					1,288,287			
		965,572					1,372,597			

All debenture repayments were financed by general purpose revenue.

The Shire has no unspent debenture funds as at 30th June 2022, nor is it expected to have unspent funds as at 30th June 2023.

KEY INFORMATION

Borrowing costs are recognised as an expense when incurred except where they are directly attributable to the acquisition, construction or production of a qualifying asset. Where this is the case, they are capitalised as part of the cost of the particular asset until such time as the asset is substantially ready for its intended use or sale.

Fair values of borrowings are not materially different to their carrying amounts, since the interest payable on those borrowings is either close to current market rates or the borrowings are of a short term nature. Non-current borrowings fair values are based on discounted cash flows using a current borrowing rate.

OPERATING ACTIVITIES

NOTE 9

RESERVE ACCOUNTS

Reserve accounts

		Budget	Actual	Budget	Actual	Budget	Actual	Budget	Actual YTD
	Opening	Interest	Interest	Transfers In	Transfers In	Transfers Out	Transfers Out	Closing	Closing
Reserve name	Balance	Earned	Earned	(+)	(+)	(-)	(-)	Balance	Balance
	\$	\$	\$	\$	\$	\$	\$	\$	\$
Restricted by Council									
Plant and Equipment	341,028	1,960		0	0	(340,000)	0	2,988	341,028
Administration Building and IT and Offic	9,160	32		0	0	0	0	9,192	9,160
Employee Entitlements	286,388	1,067		0	0	0	0	287,455	286,388
Housing Reserve	98,316	367		0	0	(20,000)	0	78,683	98,316
Recreation & Community Facility	178,242	792		0	0	(84,887)	0	94,147	178,242
Refuse Site	45,472	205		0	0	0	0	45,677	45,472
Equestrian	4,915	50		5,245	0	0	0	10,210	4,915
Standpipe Maintenance	4,100	20		0	0	0	0	4,120	4,100
Road and Bridges	105,137	486		0	0	0	0	105,623	105,137
Community and Sporting Club	5,322	21		4,000	0	0	0	9,343	5,322
	1,078,080	5,000	0	9,245	0	(444,887)	0	647,438	1,078,080

		Opening Balance	Liability transferred from/(to) non	Liability Increase	Liability Reduction	Closing Balance
Other current liabilities	Note	1 July 2022	current			31 March 2023
Other current habilities	Note				ć	
- 1 1 1 1 1 1 1 1 1 1 1 1 1 1 1 1 1 1 1		\$		\$	\$	\$
Other liabilities						
 Capital grant/contribution liabilities 		694,224	0	0	0	694,224
Total other liabilities		694,224	0	0	0	694,224
Employee Related Provisions						
Annual leave		95,340	0			95,340
Long service leave		175,414	0			175,414
Total Employee Related Provisions	_	270,754	0	0	0	270,754
Total other current assets		964,978	0	0	0	964,978
Amounts shown above include GST (where applicable)						

A breakdown of contract liabilities and associated movements is provided on the following pages at Note 12

KEY INFORMATION

Provisions

Provisions are recognised when the Shire has a present legal or constructive obligation, as a result of past events, for which it is probable that an outflow of economic benefits will result and that outflow can be reliably measured.

Provisions are measured using the best estimate of the amounts required to settle the obligation at the end of the reporting period.

Employee Related Provisions

Short-term employee benefits

Provision is made for the Shire's obligations for short-term employee benefits. Short-term employee benefits are benefits (other than termination benefits) that are expected to be settled wholly before 12 months after the end of the annual reporting period in which the employees render the related service, including wages, salaries and sick leave. Short-term employee benefits are measured at the (undiscounted) amounts expected to be paid when the obligation is settled.

The Shire's obligations for short-term employee benefits such as wages, salaries and sick leave are recognised as a part of current trade and other payables in the calculation of net current assets.

Other long-term employee benefits

The Shire's obligations for employees' annual leave and long service leave entitlements are recognised as employee related provisions in the statement of financial position.

Long-term employee benefits are measured at the present value of the expected future payments to be made to employees. Expected future payments incorporate anticipated future wage and salary levels, durations of service and employee departures and are discounted at rates determined by reference to market yields at the end of the reporting period on government bonds that have maturity dates that approximate the terms of the obligations. Any remeasurements for changes in assumptions of obligations for other long-term employee benefits are recognised in profit or loss in the periods in which the changes occur. The Shire's obligations for long-term employee benefits are presented as non-current provisions in its statement of financial position, except where the Shire does not have an unconditional right to defer settlement for at least 12 months after the end of the reporting period, in which case the obligations are presented as current provisions.

Contract liabilities

An entity's obligation to transfer goods or services to a customer for which the entity has received consideration (or the amount is due) from the customer.

Capital grant/contribution liabilities

Grants to acquire or construct recognisable non-financial assets to identified specifications be constructed to be controlled by the Shire are recognised as a liability until such time as the Shire satisfies its obligations under the agreement.

NOTE 11 OPERATING GRANTS, SUBSIDIES AND CONTRIBUTIONS

	Unspent operating grant, subsidies and contributions liability					Operating grants, subsidies and contributions revenue		
Provider	Liability 1 July 2022	Increase in Liability	Liability		Current Liability 31 Mar 2023	Adopted Budget Revenue	YTD Budget	YTD Revenue Actual
	\$	\$	\$	\$	\$	\$	\$	\$
Operating grants and subsidies								
General purpose funding								
Income - Grants Commission	0	0	0	0	0	131,532	98,649	164,426
Law, order, public safety								
Income - Fire Prevention - Grants	0	0	0	0	0	38,997	29,241	56,180
Income Fire Mitigation Grants	0	0	0	0	0	40,000	29,997	0
Education and welfare								
Income Relating to Aged & Disabled - Senior Citizens	0	0	0	0	0	2,500	1,872	0
Recreation and culture								
Income - Youth Activity Funding	0	0	0	0	0	1,000	747	0
Income - Sporting Club Grants & Contributions	0	0	0	0	0	16,000	11,997	0
Transport								
Income - Grant - MRWA Direct	0	0	0	0	0	93,646	70,227	95,660
Income - Grants Commission Local Road Grant	0	0	0	0	0	103,056	77,292	41,347
	0	0	0	0	0	426,731	320,022	357,613
Operating contributions								
Recreation and culture								
Income - Relating to Other Recreation & Sport	0	0	0	0	0	0	0	323
Economic services								
Income Relating to Tourism & Area Promotion	0	0	0	0	0	4,700	3,519	3,500
Other property and services								
Income - Less Workers Compensation Claimed	0	0	0	0	0	10,000	7,497	19,496
	0	0	0	0	0	14,700	11,016	23,319
TOTALS	0	0	0	0	0	441,431	331,038	380,932

NOTE 12 **NON-OPERATING GRANTS, SUBSIDIES AND CONTRIBUTIONS**

	Non operating grants, subsidies and				
Capital grant/contribution liabilities	contributions revenue				

			<u> </u>					
	Liability	Increase in Liability	Decrease in Liability	Liability	Current Liability	Adopted Budget	YTD	YTD Revenue
Provider	1 July 2022	•	-	31 Mar 2023		Revenue	Budget	Actual
	\$	\$	\$	\$	\$	\$	\$	\$
Non-operating grants and subsidies								
General purpose funding								
Income - Phase 3 community Infrastructure Grant - LRCI	0	0	0	0	0	495,536	371,646	371,652
Income - Phase 3 Extension LRCI	0	0	0	0	0	247,768	185,823	0
Education and welfare								
Aged Accommodation	694,224	0	0	694,224	694,224	694,224	0	0
Transport								
Regional Road Grants	0	0	0	0	0	321,225	240,912	135,152
Cuballing East Wheatbelt Secondary Freight Network	0	0	0	0	0	705,958	529,461	1,697,997
WSFN - Income Wandering Narrogin Road	0	0	0	0	0	240,554	180,414	0
2022/23 Cuballing East Road Wheatbelt Secondary Freight	0	0	0	0	0	1,580,836	1,185,624	0
Roads to Recovery	0	0	0	0	0	210,000	157,500	0
	694,224	0	0	694,224	694,224	4,496,101	2,851,380	2,204,801

Funds held at balance date which are required by legislation to be credited to the trust fund and which are not included in the financial statements are as follows:

	Opening Balance	Amount	Amount	Closing Balance
Description	1 July 2022	Received	Paid	31 Mar 2023
	\$	\$	\$	\$
Cuballing Cricket Club	200	0	0	200
Department of Transport - Licensing	658	203,772	(100,170)	104,260
				0
	858	203,772	(100,170)	104,460

Proposed amendments to original budget since budget adoption. Surplus/(Deficit)

					Increase in		
				Non Cash	Available	Decrease in	Amended Budget
GL Code	Description	Council Resolution	Classification	Adjustment	Cash	Available Cash	Running Balance
				\$	\$	\$	\$
	Budget adoption						24,427
	Revised Budget Net Deficit position	Proposed	Opening Surplus(Deficit)			(326,498)	(302,071)
C191	Administration Office Refurbishment	Proposed	Operating Expenses		100,000		(202,071)
				0	100,000	(326,498)	(202,071)

NOTES TO THE STATEMENT OF FINANCIAL ACTIVITY FOR THE PERIOD ENDED 31 MARCH 2023

NOTE 15 **EXPLANATION OF MATERIAL VARIANCES**

The material variance thresholds are adopted annually by Council as an indicator of whether the actual expenditure or revenue varies from the year to date Actual materially.

The material variance adopted by Council for the 2022-23 year is \$5,000 or 10.00% whichever is the greater.

Explanation of positive variances

Nature or type	Var. \$	Var. %		Timing/Permanent	Comments
	\$	%			
Opening funding surplus / (deficit)	(16,543)	(1.10%)		Permanent	Finalisation of 2021/22 Annual Financial Statements
Revenue from operating activities					
Rates	48,388	3.51%		Timing	Allowance for rates to be written off
Operating grants, subsidies and contributions	49,894	15.07%	A	Permanent	Financial Assistance Grants (\$30k), Main Roads Direct Grant (\$25k)
Fees and charges	100,267	89.38%	A	Timing	Rubbish collection fees (\$33k), Standpipe (\$37k), Winter Ball (\$20k)
Service charges	0	0.00%			Nil
Interest earnings	19,350	228.97%	A	Timing	Higher interest rates on investments
Other revenue	(4,496)	(13.97%)		Timing	Not Material
Profit on disposal of assets	(2,083)	(23.58%)		Timing	Not Material
Expenditure from operating activities					
Employee costs	195,590	21.13%	A	Timing	Public Works Overheads
Materials and contracts	278,099	31.54%	A	Timing	Predominately road maintenance, plant & fire mitigation costs
Utility charges	(28,095)	(60.00%)	\blacksquare	Permanent	Standpipe usage (\$25k)
Depreciation on non-current assets	(123,825)	(8.11%)		Timing	Depreciation from additions processed in 21/22
Interest expenses	30,096	106.63%	A	Timing	Loan repayments still to be processed
Insurance expenses	(57,340)	(47.25%)	•	Timing	Premiums paid in 2 instalments (budget has allocated over 12 months)
Other expenditure	1,844	3.98%		Timing	Not Material
Loss on disposal of assets	(46,171)	(249.57%)	▼	Timing	Sale of old grader
Non-cash amounts excluded from operating activities	172,079	11.20%	^	Timing	Depreciation not processed in 22/23
Investing activities					
Proceeds from non-operating grants, subsidies and contributions	(646,579)	(22.68%)	•	Timing	Income previously received and held as a contract liability for the Aged Persor Accommodation Units
Proceeds from disposal of assets	258,079	0.00%	A	Timing	Disposal of Loader & Grader
Payments for property, plant and equipment and infrastru	542,431	10.96%	A	Timing	Road & Building infrastructure projects
Non-cash amounts excluded from investing activities	0	0.00%			
Financing activities					
Proceeds from new debentures	407,025	0.00%	A	Timing	Loan for Grader
Transfer from reserves	0	0.00%			Nil
Payments for principal portion of lease liabilities	0	0.00%			Nil
Repayment of debentures	0	0.00%			Nil
Transfer to reserves	0	0.00%			Nil
Closing funding surplus / (deficit)	1,178,010	151.12%			As per the above explanations

9.2 CHIEF EXECUTIVE OFFICER:

9.2.1 Budget Review 2022/2023

Applicant: N/A
File Ref. No: ADM102
Disclosure of Interest: Nil

Date: 10th April 2023 Author: Stan Scott

Attachments: 9.2.1A Budget Review Statutory Report 9.2.1B WSFN Funding allocations

Summary

The annual review of Council's budget is presented for adoption by Council.

Background

The Local Government (Financial Management) Regulations 1996, regulation 33A, requires:

- that Local Governments conduct a budget review between 1 January and 31 March in each financial year.
- The review is to be presented to council for consideration within 30 days of completion;
 and
- A copy of the review and determination is to be provided to the Department of Local Government within 30 days of the adoption of the review.

This review considers the financial position as at 28 February and projects Council's position by the end of the financial year.

Comment

The budget review has been prepared to include information required by the Local Government Act 1995, Local Government (Financial Management) Regulations 1996 and Australian Accounting Standards. Council adopted a 10% and a \$5,000 minimum for the reporting of material variances to be used in the statements of financial activity and the annual budget review.

These projections are estimates done to the best of the abilities of the staff involved consulting with current accounts, forecasted expenditures and current budgets. These estimates do not guarantee that the 2022/2023 projected results will match the end of year result.

The attached report provides an explanation for predicted variances shown in the Budget Review forecasts for this financial year.

The major variances found in the Budget Review, and reasons for them are set out below. Other variances are set out in attachment 9.1.3A.

Local Roads and Community Infrastructure (LRCI) Program

Two income amounts were included in the annual budget for this program:

LRCI Phase 3 for \$495,536 remains unchanged

LRCI Phase 3 Extension has been deferred and renamed as phase 4. This funding will be available during the next 2 financial years.

As a result:

- COA 03207 LRCI Phase 3+ Reduced INCOME from \$\$247,768 to \$0
- COA 110480 Public Halls Reduce EXPENDITURE by \$250,000

Collectively these changes have matching income and expenditure and have no net impact on the budget bottom line.

Fire Mitigation

Fire mitigation works were programmed based on the expectation of a grant. The Grant was not forthcoming so the works will not be undertaken.

- COA 1051150 Fire Mitigation works Reduced EXPENDITURE from \$40,000 to 0
- COA 1051550 Fire Mitigation grant Reduced INCOME from \$40,000 to 0.

Collectively these changes have matching income and expenditure and have no net impact on the budget bottom line.

Administration Building

The improvement works on the Administration Building were allocated to two different account codes, and hence there was double counting. \$100,000 allocated to each of 1042610 and 1041130.

• COA 1041130 Governance - Council Chambers Maintenance - Reduced EXPENDITURE from \$100,000 to 0.

The Net result of this change is an increase in the surplus of \$100,000.

Plant and Equipment

Council budgeted for two significant plant purchases this year. The purchase of a new loader and a new grader. The new grader was proposed to be funded by a new loan. The Grader was cheaper than expected and therefore the borrowing was lower. The auction value of the old grader was also above expectations.

- COA 1121950 Loan for Purchase of new Grader Reduce INCOME by \$32,975.
- COA 1124120 Purchase of new Grader Reduce EXPENDITURE BY \$32,975

The new loader was funded through a combination of funds from the plant reserve and the trade in value of the old loader. The net cost of the new loader was also lower. It is proposed to return these gains to the plant replacement reserve. Collectively these two items result in no net change to the surplus.

- Proceeds from the sale of assets Increase INCOME by \$58,079
- Loss on Asset Disposal Reduce by \$58,079 this is a non cash Item

Transfer to Plant Replacement Reserve – Increase EXPENDITURE by \$58,079

Collectively these items result in no net change to the surplus.

Fire Equipment Maintenance

The maintenance cost for fire appliances was \$47,00 over budget. We are seeking re recover this through additional ESL funding. It is possible that this recoup may not be available until 2023-24.

• COA 1051010 - Maintenance of fire vehicles - Increase EXPENDITURE by \$47,000.

This amount will be recovered from the Local Government Grants scheme, but this may not be received until 2023-34.

Roads

There have been substantial changes to the roads program for 2022-23 including funding changes and capacity constraints.

- We have obtained an increase in funding for WSFN projects reflecting substantial increases in construction costs. This also requires an increase in the Shire's contribution.
- Due to capacity constraints, we have deferred works on the Wandering Narrogin Road WSFN Project to next financial year. This will affect both grant income and expenditure.
- Funding for WSFN is split between Development (clearing permits, clearing, drainage, soil testing, engineering design etc), construction and reseal 12 months after the original seal. The Shire's budget has not been structured to reflect that split. We have now allocated new job numbers to better reflect that split and allow us to better track expenditure against different grant allocations. The new job Numbers are set out in Attachment 9.1.3B
- Roads to Recovery we have focussed on floodways and culverts as these can be contracted out.
- Our two Regional Road Group Projects are scheduled for after the completion of this year's works on Cuballing East Road. Whether these can be completed will be weather dependent.
- It is likely that expenditure on **Road Maintenance** will be substantially under budget as a result of capacity constraints.

There are a number of specific adjustments required in relation to the Roads Program.

- COA 12127 Job WSF006 (21-22 Project)– Increase EXPENDITURE by \$265,281
- COA 12164 WSFN Cuballing East Balance of 21-22 Funding Increase INCOME by \$247,587.

- COA 12127 Job WSF007 (22-23 Project) Increase EXPENDITURE by \$266,621
- COA 12167 WSFN Cuballing East 2022-23 Funding Increase INCOME by \$248,837.
- COA 12127 WSFN Wandering Narrogin Road Reduce EXPENDITURE by \$140,000.
- COA 12166 WSFN Cuballing East 2022-23 Funding Reduce INCOME by \$155,196

Across the 3 Wheatbelt Secondary Freight Network Projects this is a net decrease in the surplus of \$50,674.

 COA 12205 - Maintenance on Streets & Roads - Reduce EXPENDITURE by \$248,480.

Winter Ball

The decision to arrange the Cuballing Winter Ball was not taken until after the budget was adopted. The net proceeds are a donation to Blaze Aid. Our internal costs (plant, wages and overheads) have been treated as an in-kind contribution. This is the difference between income and expenditure allocations below.

- COA 1132020 Community Functions Winter Ball Increase in EXPENDITURE of \$23,597
- COA 1132600 Income from Winter Ball Increase in INCOME of \$19,197

The final donation to Blaze Aid is \$8,638.32. This is in addition to the \$25,000 donation the Shire President from CBH directly to Blaze Aid.

Correcting Errors

There were some errors in the adopted budget and these have been corrected in the budget review. These include:

Reduce the opening surplus by \$715,050. This is mostly from the incorrect treatment of contract liability for the Aged Persons Housing. This also means we need to recognise additional income for this project in the current year.

 COA 1084030 Education & Welfare - Aged Persons Accommodation funding – Increase Income by \$694,224

Overheads were not fully allocated to projects, which resulted in the following changes:

- COA 1142510 Labour Overheads allocated to projects Increase Expenditure by \$130,768
- COA 1143510 Plant Costs Allocated to projects Increase Expenditure by \$167,444

Other Changes

There are a number of other areas where there will be on over or underspend at the end of the year. Those listed below are those where we have a high degree of confidence and the change is material.

- COA 1032010 Interest Received Municipal Account Increase INCOME by \$17,196
- COA 1041070 Members Subscriptions Increase EXPENDITURE by \$ 5,909
- COA 1042930 Computer Equipment Maintenance Increase EXPENDITURE by \$13,000
- COA 1091500 Contributions and reimbursements Staff Housing Reduce INCOME by \$4,680.

Summary

After working through the changes and corrections, including the WSFN changes some additional funds have been identified in the budget review process.

In short, there was an additional \$425,000 in revenue compared to budget versus an additional \$304,000 in related expenditure, resulting in a \$121,000 favourable movement.

In total there was and increased surplus. It is proposed to transfer \$165,639 to the Recreation and Community Reserve which will return the budget surplus to original budgeted amount.

The Budget Review Report document is at Attachment 9.2.1A.

Strategic Implications - Nil

Statutory Environment

Local Government (Financial Management) Regulations 1996 Part 3 Annual budget — s. 6.2

33A. Review of budget

- (1) Between 1 January and 31 March in each year a local government is to carry out a review of its annual budget for that year.
- (2) Within 30 days after a review of the annual budget of a local government is carried out it is to be submitted to the council.
- (3) A council is to consider a review submitted to it and is to determine* whether or not to adopt the review, any parts of the review or any recommendations made in the review.

*Absolute majority required.

(4) Within 30 days after a council has made a determination, a copy of the review and determination is to be provided to the Department.

Policy Implications - Nil

Financial Implications

The proposed amendments are largely based on things that we know have occurred or will occur. There are other items of expenditure that are tracking for over or under expenditure. As this is the first year of substantial activity under the Wheatbelt Secondary Freight Network predicting cash flow pattern is challenging. Fortunately, the known changes provide a buffer.

Economic Implication - Nil

Environmental Considerations - Nil

Consultation - Nil

Options

Council may resolve:

- 1. the Officer's Recommendation; or
- 2. not to receive the Budget Review for 2022/2023.

<u>Voting Requirements</u> – Simple Majority

OFFICER'S RECOMMENDATION:

That Council adopt the Budget Review for the financial year 2022/2023 that was conducted in accordance with Regulation 33A (2) and (3) of the Local Government (Financial Management) Regulation 1996, including the proposed transfers to reserve.

SHIRE OF CUBALLING BUDGET REVIEW REPORT FOR THE PERIOD ENDED 28 FEBRUARY 2023

LOCAL GOVERNMENT ACT 1995 LOCAL GOVERNMENT (FINANCIAL MANAGEMENT) REGULATIONS 1996

TABLE OF CONTENTS

Stateme	nt of Budget Review by Nature or Type	2
Note 1	Basis of Preparation	3
Note 2	Summary Graphs	4
Note 3	Net Current Funding Position	5
Note 4	Significant Accounting Policies	6
Note 5	Predicted Variances	7 - 9
Note 6	Budget Amendments	10 - 11

SHIRE OF CUBALLING STATEMENT OF BUDGET REVIEW (NATURE OR TYPE) FOR THE PERIOD ENDED 28 FEBRUARY 2023

		Budget	v Actual	Predi		
	Note	Annual Budget (a)	YTD Actual (b)	Variance Permanent (c)	Year End (a)+(c)	
OPERATING ACTIVITIES		\$	\$	\$	\$	
Net current assets at start of financial year		2,204,687	1,489,637	(715,050)	1,489,637	
Revenue from operating activities (excluding rates)						
Operating grants, subsidies and contributions	4.1.3	441,431	376,275	96,684	538,115	
Profit on asset disposals	4.1.1	. 0	6,750	8,833	8,833	
Fees and charges	4.1.2	149,696	207,600	61,828	211,524	
Interest earnings	4.1.4	11,300	27,060	17,196	28,496	
Other revenue	4.1.5	42,930	27,805	(4,680)	38,250	•
		645,357	645,490	179,861	825,218	
Expenditure from operating activities						
Employee costs	4.2.1	(1,103,795)	(613,819)	(61,268)	(1,165,063)	
Materials and contracts	4.2.2	(1,006,927)	(541,222)	2,513	(1,004,414)	
Utility charges	4.2.3	(62,635)	(42,972)	(43,611)	(106,246)	
Depreciation on non-current assets	4.2.4	(2,035,605)	0	0	(2,035,605)	
Interest expenses	4.2.5	(47,954)	1,871	0	(47,954)	
Insurance expenses	4.2.6	(161,952)	(178,687)	(16,735)	(178,687)	
Loss on asset disposals	4.2.7	(145,513)	(64,671)	29,513	(116,000)	
Other expenditure	4.2.8	(61,810)	(44,412)	(5,909)	(67,719)	•
		(4,626,191)	(1,483,911)	(95,497)	(4,721,688)	
Non-cash amounts excluded from operating activities	4.5.3	2,181,118	57,921	(38,346)	2,142,772	
Amount attributable to operating activities		404,971	709,136	(669,032)	(264,061)	
INVESTING ACTIVITIES						
Non-operating grants, subsidies and contributions	4.3.1	3,801,877	2,154,401	870,872	4,672,749	
Purchase land held for resale	4.4.1	0	0	0	0	
Purchase land and buildings	4.4.2	(2,007,255)	(833,229)	220,000	(1,787,255)	
Purchase plant and equipment	4.4.3	(874,217)	(759,479)	32,975	(841,242)	
Purchase furniture and equipment	4.4.4	0	0	0	0	
Purchase and construction of infrastructure - roads	4.4.5	(3,580,451)	(2,253,605)	(303,965)	(3,884,416)	
Purchase and construction of infrastructure - bridges	4.4.6	(55,000)	(18,992)	0	(55,000)	
Purchase and construction of infrastructure - parks & gardens	4.4.7	0	(59,871)	(30,000)	(30,000)	•
Purchase and construction of infrastructure - other	4.4.8	(40,000)	0	30,000	(10,000)	
Proceeds from disposal of assets	4.3.2	250,000	258,079	58,079	308,079	
Amount attributable to investing activities		(2,505,046)	(1,512,696)	877,961	(1,627,086)	
FINANCING ACTIVITIES						
Repayment of borrowings	4.4.9	(124,980)	0	0	(124,980)	
Proceeds from new borrowings	4.3.3	440,000	407,025	(32,975)	407,025	\blacksquare
Transfers to cash backed reserves	4.3.4	(14,245)	0	(223,718)	(237,963)	\blacksquare
Transfers from cash backed reserves	4.3.5	444,887	(2,092)	0	444,887	
Amount attributable to financing activities		745,662	404,933	(256,693)	488,969	
Budget deficiency before general rates		(1,354,413)	(398,627)	(47,765)	(1,402,178)	
Estimated amount to be raised from general rates		1,378,840	1,427,232	47,765	1,426,605	
Closing funding surplus(deficit)	3	24,427	1,028,605	0	24,427	

SHIRE OF CUBALLING NOTES TO AND FORMING PART OF THE BUDGET REVIEW REPORT FOR THE PERIOD ENDED 28 FEBRUARY 2023

1. BASIS OF PREPARATION

The budget review report has been prepared in accordance with applicable Australian Accounting Standards (as they apply to local government and not-for-profit entities). Australian Accounting Interpretations, other authorative pronouncements of the Australian Accounting Standards Board, the Local Government Act 1995 and accompanying regulations. Material accounting policies which have been adopted in the preparation of this budget review report are presented below and have been consistently applied unless stated otherwise.

The report has been prepared on the accrual basis and is based on historical costs, modified, where applicable, by the measurement at fair value of selected non-current assets, financial assets and liabilities.

THE LOCAL GOVERNMENT REPORTING **ENTITY**

All funds through which the Shire of Cuballing controls resources to carry on its functions have been included in the financial statements forming part of this budget review.

In the process of reporting on the local government as a single unit, all transactions and balances between those Funds (for example, loans and transfers between Funds) have been eliminated.

CRITICAL ACCOUNTING ESTIMATES

The preparation of a financial report in conformity with Australian Accounting Standards requires management to make judgements, estimates and assumptions that effect the application of policies and reported amounts of assets and liabilities, income and expenses.

The estimates and associated assumptions are based on historical experience and various other factors that are believed to be reasonable under the circumstances: the results of which form the basis of making the judgements about carrying values of assets and liabilities that are not readily apparent from other sources. Actual results may differ from these estimates.

2022/23 ACTUAL BALANCES

Balances shown in this budget review report as 2022/23 Actual are as forecast at the time of budget review preparation and are subject to final adjustments.

ROUNDING OFF FIGURES

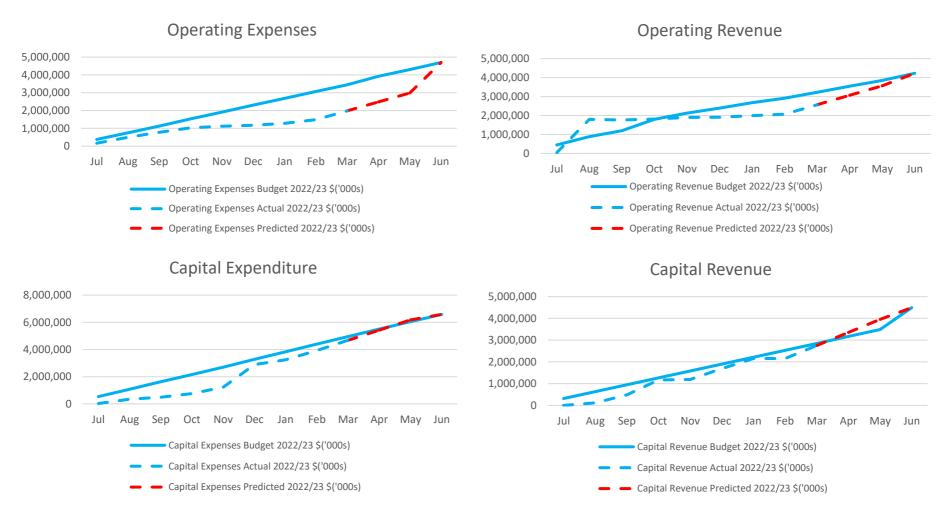
All figures shown in this budget review report are rounded to the nearest dollar.

BUDGET COMPARATIVE FIGURES

Unless otherwise stated, the budget comparative figures shown in this budget review report relate to the original budget estimate for the relevant item of disclosure.

SHIRE OF CUBALLING SUMMARY GRAPHS - BUDGET REVIEW FOR THE PERIOD ENDED 28 FEBRUARY 2023

2. SUMMARY GRAPHS - BUDGET REVIEW



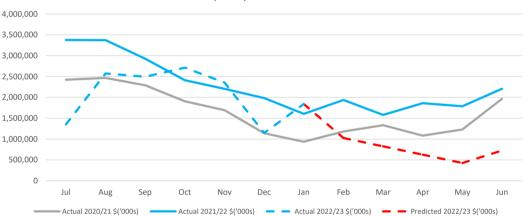
This information is to be read in conjunction with the accompanying financial statements and notes.

SHIRE OF CUBALLING NOTES TO THE BUDGET REVIEW REPORT FOR THE PERIOD ENDED 28 FEBRUARY 2023

3. NET CURRENT FUNDING POSTION

	Last Years	This Time	Year to Date
	Closing	Last Year	Actual
	Jun-22	Feb-22	Feb-23
	\$	\$	\$
Current assets			
Cash unrestricted	1,929,462	1,660,679	1,414,175
Cash restricted	1,078,079	1,077,807	1,080,172
Receivables - rates and rubbish	144,603	169,535	222,452
Receivables - other	163,707	172,210	140,849
Inventories	13,432	5,613	13,432
	3,329,283	3,085,843	2,871,079
Less: current liabilities			
Payables	(43,801)	(26,657)	16,630
ATO Payables	(20,814)	0	(11,957)
Other Payables	(2,729)	(1,138)	(72,753)
Contract Liabilities	(694,224)	(694,224)	(694,224)
Long term borrowings	(84,310)	(7,605)	(84,310)
Provisions - employee	(270,754)	(260,765)	(270,754)
	(1,116,631)	(990,389)	(1,117,367)
Adjustments and exclusions permitted by FM Reg 32			
Less: Cash reserves	(1,078,079)	(1,077,807)	(1,080,172)
Add: Provisions - employee	270,754	260,765	270,754
Add: Long term borrowings	84,310	7,605	84,310
Net current funding position	1,489,637	1,286,017	1,028,605





SHIRE OF CUBALLING NOTES TO THE BUDGET REVIEW REPORT FOR THE PERIOD ENDED 28 FEBRUARY 2023

SIGNIFICANT ACCOUNTING POLICIES

CASH AND CASH EQUIVALENTS

Cash and cash equivalents include cash on hand, cash at bank, deposits available on demand with banks, other short term highly liquid investments that are readily convertible to known amounts of cash and which are subject to an insignificant risk of changes in value and bank overdrafts.

Bank overdrafts are shown as short term borrowings in current liabilities note of the budget.

TRADE AND OTHER RECEIVABLES

Trade and other receivables include amounts due from ratepayers for unpaid rates and service charges and other amounts due from third parties for goods sold and services performed in the ordinary course of business.

Receivables expected to be collected within 12 months of the end of the reporting period are classified as current assets. All other

Collectability of trade and other receivables is reviewed on an ongoing basis. Debts that are known to be uncollectible are written off when identified. An allowance for doubtful debts is raised when there is objective evidence that they will not be collectible.

INVENTORIES

General

Inventories are measured at the lower of cost and net realisable value.

Net realisable value is the estimated selling price in the ordinary course of business less the estimated costs of completion and the estimated costs necessary to make the sale.

CURRENT AND NON-CURRENT CLASSIFICATION

In the determination of whether an asset or liability is current or non-current, consideration is given to the time when each asset or liability is expected to be settled. The asset or liability is classified as current if it is expected to be settled within the next 12 months, being the Shire of Cuballing's operational cycle. In the case of liabilities where the Shire of Cuballing does not have the unconditional right to defer settlement beyond 12 months, such as vested long service leave, the liability is classified as current even if not expected to be settled within the next 12 months. Inventories held for trading are classified as current even if not expected to be realised in the next 12 months except for land held for sale where it is held as non-current based on the Shire of Cuballing's intentions to release for sale.

LOANS AND RECEIVABLES

Loans and receivables are non-derivative financial assets with fixed or determinable payments that are not quoted in an active market and are subsequently measured at amortised cost. Gains or losses are recognised in profit or loss. Loans and receivables are included in current assets where they are expected to mature within 12 months after the end of the reporting period.

TRADE AND OTHER PAYABLES

Trade and other payables represent liabilities for goods and services

financial year that are unpaid and arise when the Shire of Cuballing becomes obliged to make future payments in respect of the purchase of these goods and services. The amounts are unsecured, are recognised as a current liability and are normally paid within 30 days of recognition.

EMPLOYEE BENEFITS Short-Term Employee Benefits

Benefits (other than termination benefits) that are expected to be settled wholly before 12 months after the end of the annual reporting period in which the employees render the related service, including wages, salaries and sick leave. Short-term employee benefits are measured at the (undiscounted) amounts expected to be paid when the obligation is settled.

The Shire of Cuballing's obligations for short-term employee benefits such as wages, salaries and sick leave are recognised as a part of current of financial trade and other payables in the statement position. Shire of Cuballing's obligations for employees' annual leave and long service leave entitlements are recognised as provisions in the statement of financial position.

PROVISIONS

Provisions are recognised when the Shire of Cuballing has a legal or constructive obligation, as a result of past events, for which it is probable that an outflow of economic benefits will result and that outflow can be reliably measured.

Provisions are measured using the best estimate of the amounts required to settle the obligation at the end of the reporting period.

RATES, GRANTS, DONATIONS AND OTHER CONTRIBUTIONS Rates, grants, donations and other contributions are recognised as as revenues when the Shire of Cuballing obtains control over the assets comprising the contributions.

Control over assets acquired from rates is obtained at the commencement of the rating period or, where earlier, upon receipt of the rates.

SHIRE OF CUBALLING NOTES TO THE REVIEW OF THE ANNUAL BUDGET FOR THE PERIOD ENDED 28 FEBRUARY 2023

4. PREDICTED VARIANCES

Comments/Reason for Variance	Variance \$ Permanent
4.1 OPERATING REVENUE (EXCLUDING RATES)	
4.1.1 PROFIT ON ASSET DISPOSAL	
Disposal of additional plant	8,833
4.1.2 FEES AND CHARGES	
Rates Legal Costs Recovered	5,717
Rubbish Collection Charges	6,608
Winter Ball	19,197
Standpipe Charges	37,419
Private Works	(7,113)
4.1.3 GRANTS, SUBSIDIES AND CONTRIBUTIONS	
Financial Assistance Grants - General Purpose	27,244
DFES ESL Funding	28,788
Fire Mitigation	40,000
Sporting Club Contributions	4,000
Main Roads Direct Grant	2,014
Financial Assistance Grants - Roads Component	(20,362)
Workers Compensation	15,000
4.1.4 INTEREST EARNINGS	
Interest on Municipal account	17,196
4.1.5 OTHER REVENUE	
Staff housing contributions	(4,680)
4.2 OPERATING EXPENSES	
4.2.1 EMPLOYEE COSTS	
Road Maintenance Costs allocated to Road Replacement Program	80,000
Private Works	4,500
Workers Compensation	(15,000)
Labour Overheads Allocated to Projects	(130,768)
4.2.2 MATERIAL AND CONTRACTS	
Office Refurbishment	100,000
Admin Vehicle Costs	(4,000)
ICT Related Costs	(13,000)
Maintenance of Fire Vehicles & Plant	(47,000)
Fire Mitigation Costs	(40,000)
Local Laws	5,000
Halls & Community Amenities Maintenance	32,621
Springhill Dam	(8,547)
Winter Ball	(23,597)
Road Maintenance Costs allocated to Road Replacement Program	168,480
Plant Costs Allocated to Projects	(167,444)

SHIRE OF CUBALLING NOTES TO THE REVIEW OF THE ANNUAL BUDGET FOR THE PERIOD ENDED 28 FEBRUARY 2023

4. PREDICTED VARIANCES

Comments/Reason for Variance	Variance \$ Permanent
4.2.3 UTILITY CHARGES	
Standpipe Facilities	(43,611)
4.2.4 DEPRECIATION (NON CURRENT ASSETS)	
No Material Variance	0
4.2.5 INTEREST EXPENSES	
No Material Variance	0
4.2.6 INSURANCE EXPENSES	
LGIS Insurance Premiums	(16,735)
4.2.7 LOSS ON ASSET DISPOSAL	
Disposal of additional plant	29,513
4.2.8 OTHER EXPENDITURE	(7.000)
Members Subscriptions	(5,909)
4.3 CAPITAL REVENUE	
4.3.1 GRANTS, SUBSIDIES AND CONTRIBUTIONS	
Aged Persons Accommodation	694,224
LRCI Stage 3 Extension	(247,768)
WSFN Funding - Cuballing East Road 2020/21	59,361
WSFN Funding - Cuballing East Road 2021/22	369,193
WSFN Funding - Cuballing East Road 2022/23	(5,000)
WSFN Funding - Wandering Narrogin Road	862
4.3.2 PROCEEDS FROM DISPOSAL OF ASSETS	
Additional Proceeds from Komatsu Loader	32,829
Additional Proceeds from Komatsu Grader	25,250
4.3.3 PROCEEDS FROM NEW DEBENTURES	(00.075)
Grader	(32,975)
4.3.4 TRANSFER TO RESERVES (RESTRICTED ASSETS)	(00,000)
Additional Proceeds from Komatsu Loader	(32,829)
Additional Proceeds from Komatsu Grader	(25,250)
Transfer any surplus funds to Recreation & Community Reserve	(165,639)
4.3.5 TRANSFER FROM RESERVES (RESTRICTED ASSETS)	
No Material Variance	0
4.4 CAPITAL EXPENSES	
4.4.1 LAND HELD FOR RESALE	
No Material Variance	0

SHIRE OF CUBALLING NOTES TO THE REVIEW OF THE ANNUAL BUDGET FOR THE PERIOD ENDED 28 FEBRUARY 2023

4. PREDICTED VARIANCES

Comments/Reason for Variance	Variance \$ Permanent
4.4.2 LAND AND BUILDINGS	
Cuballing Town Hall	250,000
CCTV Cameras	(30,000)
4.4.3 PLANT AND EQUIPMENT	
Caterpillar Grader	32,975
4.4.4 FURNITURE AND EQUIPMENT	
No Material Variance	0
4.4.5 INFRASTRUCTURE ASSETS - ROADS	
WSFN - Cuballing East Road 2020/21	(272,852)
WSFN - Cuballing East Road 2021/22	(210,364)
WSFN - Cuballing East Road 2022/23	179,251
4.4.6 INFRASTRUCTURE ASSETS - BRIDGES	
No Material Variance	0
4.4.7 INFRASTRUCTURE ASSETS - PARKS & OVALS	
Sporting Club Upgrades	(30,000)
4.4.8 INFRASTRUCTURE ASSETS - OTHER CCTV Cameras	30,000
CCTV Cameras	30,000
4.4.9 REPAYMENT OF DEBENTURES	
No Material Variance	0
4.5 OTHER ITEMS	
4.5.1 RATE REVENUE	0
Rates discount	(2,138)
Rates Written Off	49,903
4.5.2 OPENING FUNDING SURPLUS (DEFICIT)	
During the compilation of the annual financial statements, amendments resulted in a permanent	(715,050)
change to the balance brought forward.	(1.10,000)
4.5.3 NON-CASH WRITE BACKS	
Profit on Sale of Assets	(8,833)
Loss on Sale of Assets	(29,513)
Total Predicted Variances as per Annual Budget Review	0

SHIRE OF CUBALLING NOTES TO THE BUDGET REVIEW REPORT FOR THE PERIOD ENDED 28 FEBRUARY 2023

5. BUDGET AMENDMENTS

GL Acc	D	Description	Council Resolution	Classification	Non Cash	Increase in Available Cash	Decrease in Available Cash	Amended Budget Running	
GL ACC	Program	Description	Resolution	Classification	Adjustments \$			Balance \$	Explanation
					Ф	\$	\$	Ф	
		Budget Adoption						2,204,687	
		Opening Surplus(Deficit)		Opening Surplus(Deficit)			(715,050)	1,489,637	Contract liability for aged accommodation funding at 30 June 2022
1031680	General Purpose Funding	Rates Discount	Proposed	Operating Expenses			(2,138)	1,487,499	Few more discounts than expected
1031620	General Purpose Funding	Rates Write Off	Proposed	Operating Expenses		49,903		1,537,402	Not expected to be written off until 2023/24
1031700	General Purpose Funding	Rates Legal Costs Recovered	Proposed	Operating Revenue		5,717		1,543,119	Legal costs recovered on 6 properties higher than anticipated
1032000	General Purpose Funding	Grants Commission - General Purpose	Proposed	Operating Revenue		27,244		1,570,363	Finalisation of financial assistance grants for 22/23
1032010	General Purpose Funding	Interest Received - Municipal Account	Proposed	Operating Revenue		17,196		1,587,559	Higher interest rates on investments
1032070	General Purpose Funding	LRCI Funding	Proposed	Capital Revenue			(247,768)	1,339,791	Stage 3 extension funding deferred until 1 July 2023
1041070	Governance	Members - Subscriptions	Proposed	Operating Expenses			(5,909)	1,333,882	Additional WALGA subscription services
1041130	Governance	Council Chambers Maintenance	Proposed	Operating Expenses		100,000		1,433,882	Project included under Capital Expenditure
1042440	Governance	Admin Motor Vehicle	Proposed	Operating Expenses			(4,000)	1,429,882	Operating costs associated with DCEO vehicle
1042930	Governance	Computer Maintenance	Proposed	Operating Expenses			(13,000)	1,416,882	Increased costs for IT support & maintenance
1042380	Governance	Insurance Administration	Proposed	Operating Expenses			(16,735)	1,400,147	Increased premiums
1042490	Governance	Profit on Sale of Assets	Proposed	Operating Expenses	8,833			1,400,147	Correction to error with original budget adopted
1051500	Law, Order & Public Safety	Fire Prevention Grants	Proposed	Operating Revenue		28,788		1,428,935	Additional ESL grant funding
1051550	Law, Order & Public Safety	Fire Mitigation Grants	Proposed	Operating Revenue		40,000		1,468,935	Mitigation works (dependent on funding and 100% offset by costs)
1051150	Law, Order & Public Safety	Fire Mitigation Works	Proposed	Operating Expenses			(40,000)	1,428,935	Mitigation works (dependent on funding and 100% offset by funding)
1051010	Law, Order & Public Safety	Maintenance of Fire Vehicles	Proposed	Operating Expenses			(47,000)	1,381,935	Increased maintenance costs for fire vehicles & trailers
1053150	Law, Order & Public Safety	Local Laws	Proposed	Operating Expenses		5,000		1,386,935	Publication of local laws in Government Gazette less than expected
1084030	Education & Welfare	Aged Persons Accommodation funding	Proposed	Operating Revenue		694,224		2,081,159	Correction to error with original budget adopted
1091500	Housing	Staff Housing contributions & reimbursements	Proposed	Operating Revenue			(4,680)	2,076,479	Contributions towards staff housing no longer received
1101550	Community Amenities	Rubbish Collection Charges	Proposed	Operating Revenue		6,608		2,083,087	Additional services billed
1110100	Recreation & Culture	Maintenance of Halls	Proposed	Operating Expenses		32,621		2,115,708	Savings expected on maintenance scheduled
1111200	Recreation & Culture	Maintenance - Cuballing Recreation Centre & Oval	Proposed	Operating Expenses			(8,547)	2,107,161	Springhill Dam pump
1111800	Recreation & Culture	Sporting Club Upgrades	Proposed	Operating Expenses		4,000		2,111,161	Additional contributions towards DREA lighting project
1121850	Transport	Grants Commission - Roads	Proposed	Operating Revenue			(20,362)	2,090,799	Finalisation of financial assistance grants for 22/23
1122050	Transport	Main Roads - Direct Grant	Proposed	Operating Expenses		2,014	,	2,092,813	Direct grant increased slightly in line CPI
1220500	Transport	Road Maintenance	Proposed	Operating Expenses		248,480		2,341,293	Shire staff & plant utilised on WSFN projects
1124020	Transport	Loss on Disposal of Assets	Proposed	Operating Expenses	29,513			2,341,293	Correction to error with original budget adopted
1124640	Transport	Wheatbelt Secondary Freight	Proposed	Capital Revenue		59,361		2,400,654	WSFN Funding - Cuballing East Road 2020/21
1124640	Transport	Wheatbelt Secondary Freight	Proposed	Capital Revenue		369,193		2,769,847	WSFN Funding - Cuballing East Road 2021/22
1124660	Transport	Wheatbelt Secondary Freight	Proposed	Capital Revenue			(5,000)	2,764,847	WSFN Funding - Cuballing East Road 2022/23
1124660	Transport	Wheatbelt Secondary Freight	Proposed	Capital Revenue		862		2,765,709	WSFN Funding - Wandering Narrogin Road 2022/23
1124800	Transport	Proceeds from Sale of Assets	Proposed	Operating Expenses		32,829		2,798,538	Additional proceeds from sale of loader (funds transferred to reserve)
1124800	Transport	Proceeds from Sale of Assets	Proposed	Operating Expenses		25,250		2,823,788	Additional proceeds from sale of grader (funds transferred to reserve)
1134100	Economic Services	Stand Pipe Costs	Proposed	Operating Expenses			(43,611)	2,780,177	Addition consumption from road program & standpipe usage
1134550	Economic Services	Standpipe charges (income)	Proposed	Operating Revenue		37,419	, , ,	2,817,596	Revenue generated from addition usage
1132600	Economic Services	Income - Winter Ball	Proposed	Operating Expenses		19,197		2,836,793	Funds received for Winter Ball
1132060	Other Property & Services	Expenditure - Winter Ball	Proposed	Operating Expenses		-,	(23,597)	2,813,196	Costs associated with Winter Ball - \$8638 donated to Blaze Aid
1141500	Other Property & Services	Income - Private Works	Proposed	Operating Revenue			(7,113)	2,806,083	Less private works undertaken due to road program
1141050	Other Property & Services	Expenditure - Private Works	Proposed	Operating Expenses		4,500	· · · · · · · · · · · · · · · · · · ·	2,810,583	Reduction in costs resulting from less private works
1142510	Other Property & Services	Labour Overheads Allocated to Projects	Proposed	Operating Expenses		,	(130,768)	2,679,815	Correction to error with original budget adopted
1143510	Other Property & Services	Plant Costs Allocated to Projects	Proposed	Operating Expenses			(167,444)	2,512,371	Correction to error with original budget adopted
	* *	•		- •					• • •

GL Acc	Program	Description	Council Resolution	Classification	Non Cash Adjustments	Increase in Available Cash	Decrease in Available Cash	Amended Budget Running Balance	Explanation
					\$	\$	\$	\$	
1145550	Other Property & Services	Income - Workers Compensation	Proposed	Operating Expenses		15,000		2,527,371	Additional workers compensation claims during year (offset by expenditure)
1141050	Other Property & Services	Expenditure - Workers Compensation	Proposed	Operating Expenses			(15,000)	2,512,371	Additional workers compensation payments during year (offset by revenue)
1121950	Proceeds from Loans	Loan for new Grader	Proposed	Capital Revenue			(32,975)	2,479,396	Grader less than budgeted resulting in lower loan required
1111280	Capital Expenditure	Sporting Club Upgrades	Proposed	Capital Expenses			(24,000)	2,455,396	Correction to error with original budget adopted
1111280	Capital Expenditure	Sporting Club Upgrades	Proposed	Capital Expenses			(6,000)	2,449,396	Additional funding required to complete DREA lighting project
1110570	Capital Expenditure	CCTV Cameras	Proposed	Capital Expenses			(30,000)	2,419,396	Reclassified from Other Infrastructure to Land & Buildings
1110570	Capital Expenditure	CCTV Cameras	Proposed	Capital Expenses		30,000		2,449,396	Reclassified from Other Infrastructure to Land & Buildings
1124120	Capital Expenditure	Purchase of new grader	Proposed	Capital Expenses		32,975		2,482,371	Grader less than budgeted
C162	Capital Expenditure	Cuballing Town Hall	Proposed	Capital Expenses		250,000		2,732,371	Project deferred as a result of LRCI funding being deferred
WF006D	Capital Expenditure	WSFN - Cuballing East Road 2020/21	Proposed	Capital Expenses			(272,852)	2,459,519	Increased scope of works (offset by 93% funding)
WF007D	Capital Expenditure	WSFN - Cuballing East Road 2021/22	Proposed	Capital Expenses			(210,364)	2,249,155	Increased scope of works (offset by 93% funding)
WF007D	Capital Expenditure	WSFN - Cuballing East Road 2022/23	Proposed	Capital Expenses		179,251		2,428,405	Increased scope of works (offset by 93% funding)
1701020	Transfer (to)/from reserves	Transfer (to)/from reserves	Proposed	Capital Revenue			(32,829)	2,395,576	Additional proceeds from sale of loader
1701020	Transfer (to)/from reserves	Transfer (to)/from reserves	Proposed	Capital Revenue			(25,250)	2,370,326	Additional proceeds from sale of grader
1701020	Transfer (to)/from reserves	Transfer (to)/from reserves	Proposed	Capital Revenue			(165,639)	2,204,687	Transfer any surplus funds to Recreation & Community Reserve
Amended	Budget Cash Position as per	Council Resolution			38,346	2,317,632	(2,317,631)	2,204,687	

Attachment 9.1.3B

Shire of Cuballing

Summary of Wheatbelt Secondary Freight Network

	,	ason occorracity i roigi						Fu	nding	
Road No.	Job No.	Name of Road	Description of Works	SLK's	Project Cost	19/20	20/21	21/22	22/23 23/24	TOTAL
4050006	WSF006	Cuballing East Road	Preliminary Works (Clearing Permit, Geotechnical Investigation of Pavement and Subgrade Materials and Soil Testing and Report)	0.00-9.00	78,000	0	58,240	0	14,560	72,800
4050006	WSF006	Cuballing East Road	Carry out Removal of Regrowth Vegetation within the Maintenance Zone	0.00-18.11	220,000	0	164,266	0	41,067	205,333
4050006	WSF006	Cuballing East Road	Preliminary Work (Clearing Permit to remove original trees impacting the Upgraded Carriageway and Drainage width	0.00-18.11	20,000	0	14,933	0	3,734	18,667
4050006	WF006D	Cuballing East Road	Preliminary Work (Clearing Permit to remove original trees impacting the Upgraded Carriageway and Drainage width & Clearing Permit Offset Costs - via either Revegetation Offset costs or Payment to DWER's Revegetation Offset Fund)	0.00-18.11	82,000			30,613	45,920	76,533
4050006	WSF006	Cuballing East Road	Reconstruction / Upgrade Works to achieve a minimum 10.0m carriageway and 8.0m seal width and deeper stronger pavement on sections Includes extending Culverts and installing new End Treatments. Recondition Shoulders. Upgrade the following T-Junction intersections: Bullara St SLK 0.47; Munro St SLK 0.99; and Parsons Rd SLK 1.86.	7.13-10.44	1,355,429			414,896	850,171	1,265,067
4050006	WF007D	Cuballing East Road	Preliminary Works (Clearing Permit, Geotechnical Investigation of Pavement and Subgrade Materials and Soil Testing and Report, Gravel Materials Supply Investigation and Soil Testing, Pavement Design, Feature Survey and Geometric Design, Dial - A - Dig / Locate Underground Services, Tendering Costs)	9.00-18.11	53,000			19,787	29,680	49,467
4050006	WSF007	Cuballing East Road	Year 2 Reconstruction / Upgrade Works to achieve a minimum 10.0m carriageway and 8.0m seal width and deeper stronger pavement on sections Includes extending Culverts	2.42-7.13	1,688,396				1,575,836	1,575,836
4050006	WF006R	Cuballing East Road	Apply final seal to reconstruction works completed in 2021/22 Geotechnical Testing & Pavement Design, Clearing Permit Application and Offsets,	7.13-10.44	160,050				149,380	149,380
4050129	WF129D	Wandering Narrogin Road	Gravel Sourcing & Soil Testing, Feature survey & Geometric Design, Cost Estimate and Program Review	0.00-32.38	258,660				241,416	241,416
					3,915,535	0	237,439	465,296	2,951,764 0	3,654,499
							•	•		, ,

9.3 MANAGER OF WORKS AND SERVICES:

Nil at this time

9.4 COMMITTEE REPORTS:

Nil.

10. <u>ELECTED MEMBERS' MOTION OF WHICH PREVIOUS</u> NOTICE HAS BEEN GIVEN:

Nil

11. <u>URGENT BUSINESS WITHOUT NOTICE WITH THE</u> APPROVAL OF THE PRESIDENT OR MEETING:

Nil at this time.

12. <u>CONFIDENTIAL MATTERS:</u>

12.1 CONFIDENTIAL - Chief Executive Officer – 2023 Annual Salary Review

Applicant: Shire of Cuballing

File Ref. No: Personnel

Disclosure of Interest: CEO – the report relates to the Officer's Performance Review

Date: 7th March 2023 Author: Stan Scott - CEO

Attachments: 12.1A CEO Remuneration proposal

Summary

Council is to consider the Annual Salary Review of the Chief Executive Officer as per the Officer's employment contract.

Background

Council has adopted *Standards for Chief Executive Officer Recruitment, Performance and Termination* in March 2021. This document is the policy for conducting CEO Performance reviews. This is complemented by the CEO contract which sets out formal obligation for the review process. Council has completed the review process and adopted the outcome at the March 2023 OCM.

At its December Forum Council agreed to an approach for the performance and salary review. The final step is to formalise the Salary Review.

Comment

Council and the CEO, led by the Shire President, discussed the CEO's salary proposal at the March 2023 forum. The CEO's Proposal is at Attachment 12.1A.

Strategic Implications

The Councillors assessment of the Chief Executive Officer's performance of this implementation guides future activities and provides the basis for ongoing measurement of the set KPIs. This is supported by the agreed remuneration package.

Statutory Environment

Local Government Act 1995 s.38

The performance of each employee who is employed for a term of more than one year, including the CEO and each senior employee, is to be reviewed at least once in relation to every year of the employment.

Policy Implications - Nil at this time

Financial Implications

Changes to the CEO's remuneration package will have budget implications.

Economic Implication – Nil

Social Implication - Nil

Environmental Considerations - Nil

Consultation

Council and the CEO discussed the salary proposal at the March 2023 Council Forum.

Options

Council may resolve to accept the officer's recommendation or make an alternative decision with reasons.

<u>Voting Requirements</u> – Simple Majority

OFFICER'S RECOMMENDATION:

That Council:

- **1 Endorses** the salary proposal for the CEO as set out at attachment A.
- **2** Agrees that salary increase be backdated to 13 February 2023, the anniversary of appointment.

12.1 A CONFIDENTIAL Chief Executive Officer Salary Proposal

13. **NEXT MEETING:**

Ordinary Council Meeting, 2.00pm. Wednesday 17 May 2023 at the Shire of Cuballing Council Chambers, Campbell Street, Cuballing

14. CLOSURE OF MEETING: